

Technical data sheet Optical distance sensor

Part no.: 50041203

ODSL 30/D232-30M-S12



Contents

- Technical data
- Dimensioned drawings
- Electrical connection
- Notes
- Accessories









Technical data



Basic data

Series	30
Contains	Mounting bracket
Application	Collision protection of cranes / gantry cranes
	Fill-level monitoring
	Length measurement in material cutting
	Positioning of skillet systems and side- tracking skates
Type of scanning system	Against object

Characteristic parameters

Optical data

Light source	Laser, Red
Laser class	2, IEC/EN 60825-1:2014
Light spot size [at sensor distance]	6 mm [10,000 mm]
Type of light spot geometry	Round

Measurement data

Measurement range	200 65,000 mm, In combination with cooperative target CTS 100x100
Measurement range (6 90 % diffuse reflection)	200 30,000 mm
Resolution	0.1 mm display resolution, adjustable
Resolution	1.0 mm
Accuracy	2 mm, (+/-) at 90% diffuse reflection / 5 mm (+/-) at 6% diffuse reflection
Reproducibility (3 sigma)	2 mm
Temperature drift	0 0.5 mm/K
Referencing	Yes
Standard measurement object	100 x 100 mm ²
Optical distance measurement principle	Phase measurement

Electrical data

Protective circuit	Polarity reversal protection	
	Short circuit protected	
Performance data		
Supply voltage U _B	10 30 V, DC	
Residual ripple	0 15 %, From U _B	
Inputs		
Number of digital switching inputs	2 Piece(s)	

Switching inputs

Digital switching input 1	
Assignment	Connection 1, pin 2
Function	Programmable
Digital switching input 2	
Assignment	Connection 1, pin 5
Function	Programmable
tnute	

Outputs Number of digital switching outputs 2 Piece(s)

Switching outputs

Switching voltage high: ≥(U_B-2V)

Switching output 1		
Assignment	Connection 1, pin 4	
Switching element	Transistor, Push-pull	
Switching output 2		
Assignment	Connection 1, pin 6	
Switching element	Transistor, Push-pull	

Time behavior

Response time	30 100 ms
Readiness delay	1,000 ms

Interface

Type

RS 232	
Function	Process
Data encoding	14 bit HEX
	16 bit HEX
	ASCII
	Remote Control (ASCII)

RS 232

Connection

N	umber of connections	1 Piece(s)
	Connection 1	
	Function	Signal IN
		Signal OUT
		Voltage supply
	Type of connection	Connector
	Thread size	M12
	Туре	Male
	Material	Plastic
	No. of pins	8 -pin
	Encoding	A-coded

Mechanical data

Design	Cubic
Dimension (W x H x L)	79 mm x 69 mm x 150 mm
Housing material	Metal
Metal housing	Diecast aluminum
Lens cover material	Glass
Net weight	650 g
Housing color	Gray
	Silver
Type of fastening	Mounting thread
	Supplied mounting bracket

Operation and display

Type of display	LC Display
	LED
Operational controls	LC Display
	Membrane keyboard

Environmental data

Ambient temperature, operation	0 45 °C
Ambient temperature, storage	-40 70 °C

Technical data



Certifications

Degree of protection	IP 67
Protection class	II
Certifications	cUR us
Standards applied	IEC 60947-5-2

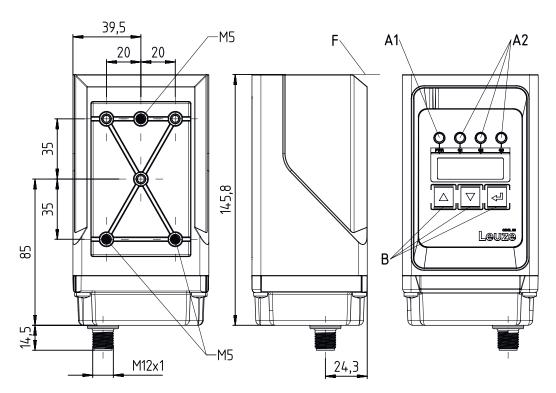
Classification

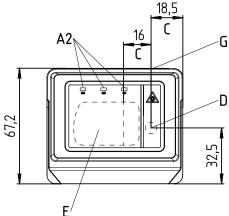
Customs tariff number	90318020
ECLASS 5.1.4	27270801
ECLASS 8.0	27270801
ECLASS 9.0	27270801
ECLASS 10.0	27270801
ECLASS 11.0	27270801
ECLASS 12.0	27270916
ECLASS 13.0	27270916
ETIM 5.0	EC001825
ETIM 6.0	EC001825
ETIM 7.0	EC001825
ETIM 8.0	EC001825

Dimensioned drawings

Leuze

All dimensions in millimeters





- A1 Green indicator diode
- Yellow indicator diode
- Control buttons
- С Optical axis
- Transmitter

- Reference edge for the measurement (distance zero point)
- Sight for coarse alignment

Electrical connection

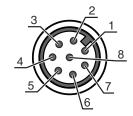


Connection 1

Function	Signal IN
	Signal OUT
	Voltage supply
Type of connection	Connector
Thread size	M12
Туре	Male
Material	Plastic
No. of pins	8 -pin
Encoding	A-coded

Pin Pin assignment

1	+1030 V DC
2	active/reference
3	GND
4	Q1
5	teach Q1/Q2
6	Q2
7	RS 232 TxD
8	RS 232 RxD



Notes



Observe intended use!



- \$ This product is not a safety sensor and is not intended as personnel protection.
- The product may only be put into operation by competent persons.
- Only use the product in accordance with its intended use.

ATTENTION! LASER RADIATION - CLASS 2 LASER PRODUCT



Do not stare into beam!

The device satisfies the requirements of IEC/EN 60825-1:2014 safety regulations for a product of laser class 2 as well as the U.S. 21 CFR 1040.10 regulations with deviations corresponding to Laser Notice No. 56 from May 08, 2019.

Never look directly into the laser beam or in the direction of reflected laser beams! If you look into the beam path over a longer time period, there is a risk of injury to the retina.

Phone: +49 7021 573-0 • Fax: +49 7021 573-199

- ♥ Do not point the laser beam of the device at persons!
- 🦖 Interrupt the laser beam using a non-transparent, non-reflective object if the laser beam is accidentally directed towards a person.
- ♦ When mounting and aligning the device, avoid reflections of the laser beam off reflective surfaces!
- 🕏 CAUTION! Use of controls or adjustments or performance of procedures other than specified herein may result in hazardous light exposure.
- Observe the applicable statutory and local laser protection regulations.
- The device must not be tampered with and must not be changed in any way. There are no user-serviceable parts inside the device. Repairs must only be performed by Leuze electronic GmbH + Co. KG.

Notes



NOTE



Affix laser information and warning signs!

Laser information and warning signs are affixed to the device. In addition, self-adhesive laser information and warning signs (stick-on labels) are supplied in several languages.

- \$ Affix the laser information sheet to the device in the language appropriate for the place of use. When using the device in the US, use the stick-on label with the "Complies with 21 CFR 1040.10" note.
- \$ Affix the laser information and warning signs near the device if no signs are attached to the device (e.g. because the device is too small) or if the attached laser information and warning signs are concealed due to the installation position.
- \$ Affix the laser information and warning signs so that they are legible without exposing the reader to the laser radiation of the device or other optical radiation.

Accessories

Connection technology - Connection cables

Part no.	Designation	Article	Description
50135128	KD S-M12-8A-P1-050	Connection cable	Connection 1: Connector, M12, Axial, Female, A-coded, 8 -pin Connector, LED: No Connection 2: Open end Shielded: Yes Cable length: 5.000 mm Sheathing material: PUR

General

Part n	o. Designa	tion Article	Description	
501045	99 CTS 100»	Cooperative	Arget Mounting dimension: 122 mm x 105 mm x 4.6 mm Reflective surface: 100 mm x 100 mm Reflector material: Ceramic Material of base material: Metal Type of fastening: Screw type	

Note



🔖 A list with all available accessories can be found on the Leuze website in the Download tab of the article detailed page.