

processor module M580 - Level 5 - Remote

BMEP585040

Main

Range of product	Modicon M580
Product or component type	Processor module

Complementary

•	
Number of racks	8
Local I/O processor capacity (discrete)	5120 I/O
Local I/O processor capacity (analog)	1280 I/O
Number of application specific channel (local rack)	180
Application specific I/O	Counter SSI encoder Motion control Serial link HART Accurate time stamping
Checks	Process control
Control channels	Programmable loops
Integrated connection type	Ethernet TCP/IP for service port Ethernet TCP/IP for device network USB type mini B
Number of remote I/O station	31 - 2 rack(s) per remote drop
Number of distributed equipment	64
Communication module processor capacity	16 AS-Interface module 6 Ethernet communication module
communication service	DIO scanner RIO scanner
Memory description	Expandable flash, 4 GB for data storage Integrated RAM, 10 kB for system memory Integrated RAM, 24 MB for program Integrated RAM, 4096 kB for data
Application structure	periodic fast task 128 event tasks cyclic/periodic master task auxiliary tasks

Cybersecurity	Ashillos partified
Cybersecurity	Achilles certified DoS prevention
	IPSec
	SNMP logging
	Syslog protocol support
	Transport layer security
	Audit trail
	Embedded firewall
	Firmware signature
	Password protection
	Port hardening
	Secure communiction (HTTPS)
	Security log
Number of instructions per ms	40 Kinst/ms 65 % Boolean + 35 % fixed arithmetic
	50 Kinst/ms 100 % Boolean
Current consumption	300 mA at 24 V DC
MTBF reliability	775000 H
marking	CE
	<u>G</u> E
Environment	
Vibration resistance	3 gn
Shock resistance	30 gn
Ambient air temperature for operation	060 °C
Ambient air temperature for storage	-4085 °C
Operating altitude	02000 m 20005000 m with derating factor
Relative humidity	595 % at 55 °C without condensation
IP degree of protection	IP20
Directives	2014/35/EU - low voltage directive
	2014/30/EU - electromagnetic compatibility
Product certifications	CE
	UL
	CSA
	RCM
	EAC
	Merchant Navy
Standards	IEC 61131-2
	IEC 61010-2-201
	UL 61010-2-201
	CSA C22.2 No 61010-2-201
	IACS E10
	EN/IEC 61000-6-5, interface type 1 and type 2
	EN/IEC 61850-3, location G
Environmental characteristic	Hazardous location class I division 2
Supply	Internal power supply via rack
Status LED	1 LED (green) processor running (RUN)
	1 LED (red) processor or system fault (ERR)
	1 LED (red) I/O module fault (I/O)
	1 LED (green) download in progress (DL)
	1 LED (red) memory card or CPU flash fault (BACKUP)
	1 LED (green/red) ETH MS (Ethernet port configuration status)
	LED (green/red) Eth NS (Ethernet network status) LED (green) I/O values overrided by user (FORCED IO)
Net weight	0.849 kg
	-
Packing Units	
Unit Tune of Backene 1	

Unit Type of Package 1

PCE

Number of Units in Package 1	1
Package 1 Height	8.8 cm
Package 1 Width	17.8 cm
Package 1 Length	25.2 cm
Package 1 Weight	879.0 g
Unit Type of Package 2	S03
Number of Units in Package 2	6
Package 2 Height	30.0 cm
Package 2 Width	30.0 cm
Package 2 Length	40.0 cm
Package 2 Weight	5.714 kg

Sustainability Green Premium*

Green PremiumTM **label** is Schneider Electric's commitment to delivering products with best-inclass environmental performance. Green Premium promises compliance with the latest regulations, transparency on environmental impacts, as well as circular and low-CO₂ products.

Guide to assessing product sustainability is a white paper that clarifies global eco-label standards and how to interpret environmental declarations.

Learn more about Green Premium >

Guide to assess a product's sustainability >





Transparency RoHS/REACh

Well-being performance



Mercury Free



Rohs Exemption Information

Yes

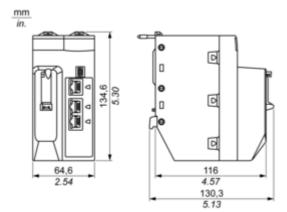
Certifications & Standards

Reach Regulation	REACh Declaration
Eu Rohs Directive	Pro-active compliance (Product out of EU RoHS legal scope)
China Rohs Regulation	China RoHS declaration
Environmental Disclosure	Product Environmental Profile
Weee	The product must be disposed on European Union markets following specific waste collection and never end up in rubbish bins
Circularity Profile	End of Life Information

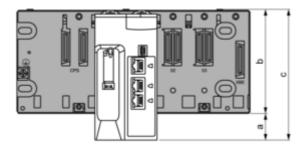
BMEP585040

Dimensions Drawings

CPU Module Only



Modules Mounted on Racks

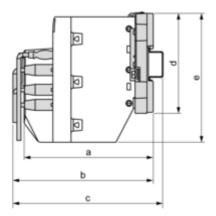


a: additional space below the rack to accommodate the height of the CPU. For an X Bus rack, the value is 30.9 mm (1.217 in.); for an Ethernet rack, the value is 29.49 mm (1.161 in.).

b: the height of the rack. For an X Bus rack, the height is 103.7 mm (4.083 in.); for an Ethernet rack, the height is 105.11 mm (4.138 in.).

c: the height of the main local rack, 134.6 mm (5.299 in.)

Modules and Cables Mounted in an Enclosure



a: enclosure depth: 135 mm (5.315 in.)

b: wiring + module depth: > 146 mm (5.748 in.)

c: wiring + module + DIN rail depth: > 156 mm (6.142 in.)

d: rack height: for an X Bus rack 103.7 mm (4.083 in.); for an Ethernet rack, 105.11 mm (4.138 in.)

e: module height: 134.6 mm (5.299 in.)

Image of product / Alternate images

Alternative











