## 3RT2028-1AL20-Z W97

**Data sheet** 



power contactor, AC-3e/AC-3, 38 A, 18.5 kW / 400 V, 3-pole, 230 V AC, 50/60 Hz, auxiliary contacts: 1 NO + 1 NC, screw terminal, size: S0, multi-unit packaging, pack = 12 units

product brand name	SIRIUS
product designation	Power contactor
product type designation	3RT2
General technical data	
size of contactor	S0
product extension	
<ul> <li>function module for communication</li> </ul>	No
auxiliary switch	Yes
power loss [W] for rated value of the current	
<ul> <li>at AC in hot operating state</li> </ul>	9.6 W
<ul> <li>at AC in hot operating state per pole</li> </ul>	3.2 W
without load current share typical	2.7 W
type of calculation of power loss depending on pole	quadratic
surge voltage resistance	
of main circuit rated value	6 kV
of auxiliary circuit rated value	6 kV
maximum permissible voltage for protective separation between coil and main contacts according to EN 60947-1	400 V
shock resistance at rectangular impulse	
• at AC	8,3g / 5 ms, 5,3g / 10 ms
shock resistance with sine pulse	
• at AC	13,5g / 5 ms, 8,3g / 10 ms
mechanical service life (operating cycles)	
<ul> <li>of contactor typical</li> </ul>	10 000 000
<ul> <li>of the contactor with added electronically optimized auxiliary switch block typical</li> </ul>	5 000 000
of the contactor with added auxiliary switch block typical	10 000 000
reference code according to IEC 81346-2	Q
Substance Prohibitance (Date)	
Weight	0.442 kg
Ambient conditions	
installation altitude at height above sea level maximum	2 000 m
ambient temperature	
<ul> <li>during operation</li> </ul>	-25 +60 °C
during storage	-55 +80 °C
relative humidity minimum	10 %
relative humidity at 55 °C according to IEC 60068-2-30 maximum	95 %
Environmental footprint	
Environmental Product Declaration(EPD)	Yes
Global Warming Potential [CO2 eq] total	74.2 kg

Global Warming Potential [CO2 eq] during manufacturing	1.9 kg
Global Warming Potential [CO2 eq] during manufacturing	72.4 kg
Global Warming Potential [CO2 eq] after end of life	-0.117 kg
Main circuit	
number of poles for main current circuit	3
number of NO contacts for main contacts	3
operating voltage	
at AC-3 rated value maximum	690 V
• at AC-3e rated value maximum	690 V
operational current	
<ul> <li>at AC-1 at 400 V at ambient temperature 40 °C rated</li> </ul>	50 A
value	
• at AC-1	50 A
<ul> <li>up to 690 V at ambient temperature 40 °C rated value</li> </ul>	50 A
— up to 690 V at ambient temperature 60 °C rated	42 A
value	
• at AC-3	
— at 400 V rated value	38 A
— at 500 V rated value	32 A
— at 690 V rated value	21 A
• at AC-3e	20.4
— at 400 V rated value	38 A
— at 500 V rated value	32 A 21 A
— at 690 V rated value	22 A
<ul> <li>at AC-4 at 400 V rated value</li> <li>at AC-5a up to 690 V rated value</li> </ul>	44 A
at AC-5a up to 400 V rated value      at AC-5b up to 400 V rated value	31.5 A
• at AC-6a	01.0A
— up to 230 V for current peak value n=20 rated value	30.8 A
— up to 400 V for current peak value n=20 rated value	30.8 A
— up to 500 V for current peak value n=20 rated value	30.8 A
— up to 690 V for current peak value n=20 rated value	21 A
• at AC-6a	
— up to 230 V for current peak value n=30 rated value	20.5 A
— up to 400 V for current peak value n=30 rated value	20.5 A
— up to 500 V for current peak value n=30 rated value	21.4 A
— up to 690 V for current peak value n=30 rated value	21 A
minimum cross-section in main circuit at maximum AC-1 rated	10 mm <sup>2</sup>
value operational current for approx. 200000 operating cycles at	
AC-4	40.4
at 400 V rated value	12 A
at 690 V rated value	12 A
operational current	
at 1 current path at DC-1  at 24 V rated value	35 A
— at 60 V rated value	20 A
— at 110 V rated value	4.5 A
— at 220 V rated value	1A
— at 440 V rated value	0.4 A
— at 600 V rated value	0.25 A
• with 2 current paths in series at DC-1	
— at 24 V rated value	35 A
— at 60 V rated value	35 A
— at 110 V rated value	35 A
— at 220 V rated value	5 A
— at 440 V rated value	1 A
— at 600 V rated value	0.8 A
<ul> <li>with 3 current paths in series at DC-1</li> </ul>	
— at 24 V rated value	35 A
— at 60 V rated value	35 A

	— at 110 V rated value	35 A
- at 200 V rated value	— at 220 V rated value	35 A
- at 1 current path at DC-3 at DC-5	— at 440 V rated value	2.9 A
	— at 600 V rated value	1.4 A
	• at 1 current path at DC-3 at DC-5	
	— at 24 V rated value	20 A
	— at 60 V rated value	5 A
	— at 220 V rated value	1 A
- with 2 current paths in series at DC-3 at DC-5	— at 440 V rated value	0.09 A
	— at 600 V rated value	0.06 A
	<ul> <li>with 2 current paths in series at DC-3 at DC-5</li> </ul>	
	— at 24 V rated value	35 A
	— at 60 V rated value	35 A
	— at 110 V rated value	15 A
	— at 220 V rated value	3 A
with 3 current paths in series at DC-3 at DC-5	— at 440 V rated value	0.27 A
	— at 600 V rated value	0.16 A
	• with 3 current paths in series at DC-3 at DC-5	
		35 A
	— at 60 V rated value	35 A
	— at 110 V rated value	35 A
operating power  at AC-2 at 400 V rated value  at AC-3  — at 230 V rated value  — at 400 V rated value  — at 400 V rated value  — at 400 V rated value  — at 690 V rated value  — at 690 V rated value  — at 400 V rated value  — at 690 V rated value  18.5 kW  6 kW  18.5	— at 220 V rated value	10 A
e at AC-2 at 400 V rated value e at AC-3  — at 230 V rated value — at 400 V rated value — at 400 V rated value — at 690 V rated value — at 690 V rated value — at 690 V rated value — at 400 V rated value — at 400 V rated value — at 690 V rated value — at 400 V rated value — at 690 V rated value  poperating power for approx. 200000 operating cycles at AC-4  • at 400 V rated value • at 690 V rated value  poperating apparent power at AC-6a • up to 230 V for current peak value n=20 rated value • up to 400 V for current peak value n=20 rated value • up to 500 V for current peak value n=20 rated value • up to 500 V for current peak value n=30 rated value • up to 500 V for current peak value n=30 rated value • up to 500 V for current peak value n=30 rated value • up to 500 V for current peak value n=30 rated value • up to 500 V for current peak value n=30 rated value • up to 500 V for current peak value n=30 rated value • up to 500 V for current peak value n=30 rated value • up to 500 V for current peak value n=30 rated value • up to 500 V for current peak value n=30 rated value • up to 500 V for current peak value n=30 rated value • up to 500 V for current peak value n=30 rated value • up to 500 V for current peak value n=30 rated value • up to 600 V for current peak value n=30 rated value • up to 600 V for current peak value n=30 rated value • up to 600 V for current peak value n=30 rated value • up to 600 V for current peak value n=30 rated value • up to 600 V for current peak value n=30 rated value • up to 600 V for current peak value n=30 rated value • up to 600 V for current peak value n=30 rated value • up to 600 V for current peak value n=30 rated value • up to 600 V for current peak value n=30 rated value • up to 600	— at 440 V rated value	0.6 A
at AC-2 at 400 V rated value at AC-3  — at 230 V rated value — at 400 V rated value — at 500 V rated value — at 690 V rated value — at 400 V rated value — at 400 V rated value — at 400 V rated value — at 500 V rated value — at 500 V rated value — at 690 V rot current peak value n=20 rated value — up to 500 V for current peak value n=20 rated value — up to 500 V for current peak value n=20 rated value — up to 500 V for current peak value n=20 rated value — up to 500 V for current peak value n=30 rated value — up to 400 V for current peak value n=30 rated value — up to 500 V for current peak value n=30 rated value	— at 600 V rated value	0.6 A
at AC-3  at 230 V rated value  at 500 V rated value  at 690 V rated value  at AC-3e  at 230 V rated value  at AC-3e  at 230 V rated value  at AC-3e  at 230 V rated value  at 400 V rated value  at 400 V rated value  at 690 V roted value  at 690 V roted value  au pt 0 500 V for current peak value n=20 rated value  au pt 0 500 V for current peak value n=20 rated value  au pt 0 500 V for current peak value n=30 rated	operating power	
- at 230 V rated value - at 400 V rated value - at 590 V rated value - at 690 V rated value - at 230 V rated value - at 400 V rated value - at 400 V rated value - at 690 V rated value n=30 rated value - at 690 V rated value n=30 rated value - at 690 V rated value n=30 rated value - at 6 kW	at AC-2 at 400 V rated value	18.5 kW
- at 400 V rated value - at 500 V rated value - at 690 V rated value  • at AC-3e  - at 230 V rated value - at 400 V rated value - at 400 V rated value - at 500 V rated value - at 690 V rated value • at 400 V rated value • at 400 V rated value • at 690 V rated value • at 690 V rated value • at 690 V rated value • up to 230 V for current peak value n=20 rated value • up to 500 V for current peak value n=20 rated value • up to 500 V for current peak value n=20 rated value • up to 500 V for current peak value n=20 rated value • up to 500 V for current peak value n=30 rated value • up to 500 V for current peak value n=30 rated value • up to 500 V for current peak value n=30 rated value • up to 500 V for current peak value n=30 rated value • up to 500 V for current peak value n=30 rated value • up to 500 V for current peak value n=30 rated value • up to 600 V for current peak value n=30 rated value • up to 600 V for current peak value n=30 rated value • up to 600 V for current peak value n=30 rated value • up to 500 V for current peak value n=30 rated value • up to 600 V for current peak value n=30 rated value • up to 600 V for current peak value n=30 rated value • up to 600 V for current peak value n=30 rated value • up to 600 V for current peak value n=30 rated value • up to 600 V for current peak value n=30 rated value • timited to 1 s switching at zero current maximum • limited to 10 s switching at zero current maximum • limited to 30 s switching at zero current maximum • limited to 10 s switching at zero current maximum • limited to 10 s switching at zero current maximum • limited to 10 s switching at zero current maximum • limited to 10 s switching at zero current maximum • limited to 60 s switching at zero current maximum • limited to 60 s switching at zero current maximum • limited to 60 s switching at zero current maximum • limited to 60 s switching at zero current maximum • limited to 60 s switching at zero current maximum • limited to 60	• at AC-3	
- at 500 V rated value - at 690 V rated value - at 230 V rated value - at 230 V rated value - at 400 V rated value - at 690 V rated value - at 600 V for current peak value n=20 rated value - at 66 kWA - at 690 V rated value - at 600 V for current peak value n=20 rated value - at 66 kWA - at 690 V rated value - at 600 V for current peak value n=20 rated value - at 600 V for current peak value n=30 rated valu	— at 230 V rated value	11 kW
- at 690 V rated value  • at AC-3e  - at 230 V rated value  - at 400 V rated value  - at 500 V rated value  - at 690 V rated value  - at 690 V rated value  - at 690 V rated value  • at 400 V rated value  • at 400 V rated value  • at 400 V rated value  • at 690 V rated value  • up to 230 V for current peak value n=20 rated value  • up to 500 V for current peak value n=20 rated value  • up to 500 V for current peak value n=20 rated value  • up to 500 V for current peak value n=20 rated value  • up to 500 V for current peak value n=20 rated value  • up to 500 V for current peak value n=30 rated value  • up to 500 V for current peak value n=30 rated value  • up to 500 V for current peak value n=30 rated value  • up to 500 V for current peak value n=30 rated value  • up to 500 V for current peak value n=30 rated value  • up to 500 V for current peak value n=30 rated value  • up to 500 V for current peak value n=30 rated value  • up to 500 V for current peak value n=30 rated value  • up to 500 V for current peak value n=30 rated value  • up to 500 V for current peak value n=30 rated value  • up to 500 V for current peak value n=30 rated value  • up to 500 V for current peak value n=30 rated value  • up to 800 V for current peak value n=30 rated value  • 25 kVA   \$500 V for current peak value n=30 rated value  • 260 A; Use minimum cross-section acc. to AC-1 rated value  • ilmited to 10 s switching at zero current maximum  • ilmited to 60 s switching at zero current maximum  • ilmited to 60 s switching at zero current maximum  • ilmited to 60 s switching at zero current maximum  • ilmited to 60 s switching at zero current maximum  • ilmited to 60 s switching at zero current maximum  • ilmited to 60 s switching at zero current maximum  • ilmited to 60 s switching at zero current maximum  • ilmited to 60 s switching at zero current maximum  • ilmited to 60 s switching at zero current maximum  • ilmited to 60 s switching at zer	— at 400 V rated value	18.5 kW
at AC-3e —at 230 V rated value —at 400 V rated value —at 500 V rated value —at 690 V rated value  at 690 V for current peak value n=20 rated value  at 690 V for current peak value n=20 rated value  at 690 V for current peak value n=30 rated value  at 690 V for current peak value n=30 rated value  at 690 V for current peak value n=30 rated value  at 690 V for current peak value n=30 rated value  at 690 V for current peak value n=30 rated value  at 690 V for current peak value n=30 rated value  at 690 V for current peak value n=30 rated value  at 690 V for current peak value n=30 rated value  at 690 V for current peak value n=30 rated value  at 690 V for current peak value n=30 rated value  at 690 V for current peak value n=30 rated value  at 690 V for current peak value n=30 rated value  at 690 V for current peak value n=30 rated value  at 690 V for current peak value n=30 rated value  at 690 V for current peak value n=30 rated value  at 690 V for current peak value n=30 rated value  at 790 V for current peak value n=30 rated value  at 690 V for current peak value n=30 rated value  at 790 V for current peak value n=30 rated value  at 790 V for current peak value n=30 rated value  at 790 V for current peak value n=30 rated value  at 790 V for current peak value n=30 rated value  at 790 V for current peak value n=30 rated value  at 790 V for current peak value n=30	— at 500 V rated value	18.5 kW
- at 230 V rated value - at 400 V rated value - at 500 V rated value - at 690 V rated value  operating power for approx. 200000 operating cycles at AC- 4  • at 400 V rated value • at 690 V rated value • at 690 V rated value  operating apparent power at AC-6a • up to 230 V for current peak value n=20 rated value • up to 400 V for current peak value n=20 rated value • up to 500 V for current peak value n=20 rated value • up to 500 V for current peak value n=20 rated value • up to 500 V for current peak value n=20 rated value • up to 500 V for current peak value n=30 rated value • up to 400 V for current peak value n=30 rated value • up to 500 V for current peak value n=30 rated value • up to 500 V for current peak value n=30 rated value • up to 500 V for current peak value n=30 rated value • up to 500 V for current peak value n=30 rated value • up to 500 V for current peak value n=30 rated value • up to 500 V for current peak value n=30 rated value • up to 500 V for current peak value n=30 rated value • up to 500 V for current peak value n=30 rated value • up to 500 V for current peak value n=30 rated value • up to 500 V for current peak value n=30 rated value • up to 690 V for current peak value n=30 rated value • up to 690 V for current peak value n=30 rated value • up to 690 V for current peak value n=30 rated value • up to 690 V for current peak value n=30 rated value • up to 690 V for current peak value n=30 rated value • up to 690 V for current peak value n=30 rated value • up to 690 V for current peak value n=30 rated value • up to 690 V for current peak value n=30 rated value • up to 690 V for current peak value n=30 rated value • up to 690 V for current peak value n=30 rated value • up to 690 V for current peak value n=30 rated value • up to 690 V for current peak value n=30 rated value • up to 690 V for current peak value n=30 rated value • up to 690 V for current peak value n=30 rated value • up to 690 V for current peak value n=30 ra	— at 690 V rated value	18.5 kW
- at 400 V rated value - at 500 V rated value - at 690 V rated value - at 690 V rated value - at 690 V rated value - at 400 V rated value - at 400 V rated value - at 400 V rated value - at 690 V rated value - up to 230 V for current peak value n=20 rated value - up to 500 V for current peak value n=20 rated value - up to 500 V for current peak value n=20 rated value - up to 500 V for current peak value n=20 rated value - up to 500 V for current peak value n=20 rated value - up to 500 V for current peak value n=30 rated value - up to 500 V for current peak value n=30 rated value - up to 400 V for current peak value n=30 rated value - up to 500 V for current peak value n=30 rated value - up to 500 V for current peak value n=30 rated value - up to 500 V for current peak value n=30 rated value - up to 500 V for current peak value n=30 rated value - up to 500 V for current peak value n=30 rated value - up to 500 V for current peak value n=30 rated value - up to 500 V for current peak value n=30 rated value - up to 500 V for current peak value n=30 rated value - up to 500 V for current peak value n=30 rated value - up to 500 V for current peak value n=30 rated value - up to 500 V for current peak value n=30 rated value - up to 500 V for current peak value n=30 rated value - up to 500 V for current peak value n=30 rated value - up to 690 V for current peak value n=30 rated value - up to 690 V for current peak value n=30 rated value - up to 690 V for current peak value n=30 rated value - up to 690 V for current peak value n=30 rated value - up to 690 V for current peak value n=30 rated value - up to 690 V for current peak value n=30 rated value - up to 690 V for current peak value n=30 rated value - up to 690 V for current peak value n=30 rated value - up to 690 V for current peak value n=30 rated value - up to 690 V for current peak value n=30 rated value - up to 690 V for current peak value n=30 rated value - up to 690 V for current peak value n=30	• at AC-3e	
- at 500 V rated value - at 690 V rated value  operating power for approx. 200000 operating cycles at AC-4  • at 400 V rated value • at 690 V rated value • up to 230 V for current peak value n=20 rated value • up to 500 V for current peak value n=20 rated value • up to 690 V for current peak value n=20 rated value • up to 690 V for current peak value n=20 rated value • up to 400 V for current peak value n=20 rated value • up to 690 V for current peak value n=30 rated value • up to 500 V for current peak value n=30 rated value • up to 690 V for current peak value n=30 rated value • up to 690 V for current peak value n=30 rated value • up to 690 V for current peak value n=30 rated value • up to 690 V for current peak value n=30 rated value • up to 690 V for current peak value n=30 rated value • up to 690 V for current peak value n=30 rated value • limited to 1 s switching at zero current maximum • limited to 1 s switching at zero current maximum • limited to 10 s switching at zero current maximum • limited to 10 s switching at zero current maximum • limited to 60 s switching at zero current maximum • limited to 60 s switching at zero current maximum • limited to 60 s switching at zero current maximum • limited to 60 s switching at zero current maximum • limited to 60 s switching at zero current maximum • limited to 60 s switching at zero current maximum • limited to 60 s switching at zero current maximum • limited to 60 s switching at zero current maximum • limited to 60 s switching at zero current maximum • limited to 60 s switching at zero current maximum • limited for 60 s switching at zero current maximum • limited for 60 s switching at zero current maximum • limited for 60 s switching at zero current maximum • limited for 60 s switching at zero current maximum • limited for 60 s switching at zero current maximum	— at 230 V rated value	11 kW
- at 690 V rated value  operating power for approx. 200000 operating cycles at AC-4  • at 400 V rated value • at 690 V rated value • at 690 V rated value  operating apparent power at AC-6a • up to 230 V for current peak value n=20 rated value • up to 400 V for current peak value n=20 rated value • up to 500 V for current peak value n=20 rated value • up to 690 V for current peak value n=20 rated value • up to 690 V for current peak value n=20 rated value • up to 690 V for current peak value n=20 rated value  operating apparent power at AC-6a • up to 230 V for current peak value n=30 rated value • up to 400 V for current peak value n=30 rated value • up to 500 V for current peak value n=30 rated value • up to 690 V for current peak value n=30 rated value • up to 690 V for current peak value n=30 rated value • up to 690 V for current peak value n=30 rated value • limited to 1 s switching at zero current maximum • limited to 1 s switching at zero current maximum • limited to 10 s switching at zero current maximum • limited to 30 s switching at zero current maximum • limited to 60 s switching at zero current maximum • limited to 60 s switching at zero current maximum • limited to 60 s switching at zero current maximum • limited to 60 s switching at zero current maximum • limited to 60 s switching at zero current maximum • limited to 60 s switching at zero current maximum • limited to 60 s switching at zero current maximum • limited to 60 s switching at zero current maximum • limited to 60 s switching at zero current maximum • limited to 60 s switching at zero current maximum • limited to 60 s switching at zero current maximum • limited to 60 s switching at zero current maximum • limited to 60 s switching at zero current maximum • limited to 60 s switching at zero current maximum • limited to 60 s switching at zero current maximum • limited to 60 s switching at zero current maximum	— at 400 V rated value	18.5 kW
operating power for approx. 200000 operating cycles at AC-4  • at 400 V rated value • at 690 V rated value • up to 230 V for current peak value n=20 rated value • up to 400 V for current peak value n=20 rated value • up to 500 V for current peak value n=20 rated value • up to 500 V for current peak value n=20 rated value • up to 690 V for current peak value n=20 rated value • up to 690 V for current peak value n=20 rated value • up to 690 V for current peak value n=20 rated value • up to 230 V for current peak value n=20 rated value • up to 230 V for current peak value n=30 rated value • up to 400 V for current peak value n=30 rated value • up to 500 V for current peak value n=30 rated value • up to 690 V for current peak value n=30 rated value • up to 690 V for current peak value n=30 rated value • up to 690 V for current peak value n=30 rated value • limited to 1 s switching at zero current maximum • limited to 1 s switching at zero current maximum • limited to 10 s switching at zero current maximum • limited to 10 s switching at zero current maximum • limited to 10 s switching at zero current maximum • limited to 60 s switching at zero current maximum • limited to 60 s switching at zero current maximum • limited to 60 s switching at zero current maximum • limited to 60 s switching at zero current maximum • limited to 60 s switching at zero current maximum • limited to 60 s switching at zero current maximum • limited to 60 s switching at zero current maximum • limited to 60 s switching at zero current maximum • limited to 60 s switching at zero current maximum • limited to 60 s switching at zero current maximum • limited to 60 s switching at zero current maximum • limited to 60 s switching at zero current maximum • limited to 60 s switching at zero current maximum • limited to 60 s switching at zero current maximum • limited to 60 s switching at zero current maximum • limited to 60 s switching at zero current maximum	— at 500 V rated value	18.5 kW
* at 400 V rated value     * at 690 V ror current peak value n=20 rated value     * up to 230 V for current peak value n=20 rated value     * up to 400 V for current peak value n=20 rated value     * up to 500 V for current peak value n=20 rated value     * up to 690 V for current peak value n=20 rated value     * up to 230 V for current peak value n=30 rated value     * up to 400 V for current peak value n=30 rated value     * up to 500 V for current peak value n=30 rated value     * up to 500 V for current peak value n=30 rated value     * up to 690 V for current peak value n=30 rated value     * up to 690 V for current peak value n=30 rated value     * up to 690 V for current peak value n=30 rated value     * up to 690 V for current peak value n=30 rated value     * up to 690 V for current peak value n=30 rated value     * up to 690 V for current peak value n=30 rated value     * up to 690 V for current peak value n=30 rated value     * up to 690 V for current peak value n=30 rated value     * up to 690 V for current peak value n=30 rated value     * up to 690 V for current peak value n=30 rated value     * up to 690 V for current peak value n=30 rated value     * up to 690 V for current peak value n=30 rated value     * up to 690 V for current peak value n=30 rated value     * up to 690 V for current peak value n=30 rated value     * up to 690 V for current peak value n=30 rated value     * up to 690 V for current peak value n=30 rated value     * up to 690 V for current peak value n=30 rated value     * up to 690 V for current peak value n=30 rated value     * up to 690 V for current peak value n=30 rated value     * limited to 1 s switching at zero current maximum     * up to 690 V for current peak value n=30 rated value     * up to 690 V for current peak value n=30 rated value     * up to 690 V for current peak value n=30 rated value     * up to 690 V for current pea	— at 690 V rated value	18.5 kW
<ul> <li>at 400 V rated value</li> <li>at 690 V rated value</li> <li>10.3 kW</li> <li>operating apparent power at AC-6a</li> <li>up to 230 V for current peak value n=20 rated value</li> <li>up to 400 V for current peak value n=20 rated value</li> <li>up to 500 V for current peak value n=20 rated value</li> <li>up to 690 V for current peak value n=20 rated value</li> <li>up to 690 V for current peak value n=20 rated value</li> <li>25 kVA</li> <li>operating apparent power at AC-6a</li> <li>up to 230 V for current peak value n=30 rated value</li> <li>up to 400 V for current peak value n=30 rated value</li> <li>up to 500 V for current peak value n=30 rated value</li> <li>up to 500 V for current peak value n=30 rated value</li> <li>18.5 kVA</li> <li>up to 690 V for current peak value n=30 rated value</li> <li>25 kVA</li> <li>short-time withstand current in cold operating state up to 40 °C</li> <li>limited to 1 s switching at zero current maximum</li> <li>limited to 10 s switching at zero current maximum</li> <li>limited to 10 s switching at zero current maximum</li> <li>limited to 30 s switching at zero current maximum</li> <li>limited to 60 s switching at zero current maximum</li> <li>limited to 60 s switching at zero current maximum</li> <li>limited to 60 s switching at zero current maximum</li> <li>limited to 60 s switching at zero current maximum</li> <li>limited to 60 s switching at zero current maximum</li> <li>limited to 60 s switching at zero current maximum</li> <li>limited to 60 s switching at zero current maximum</li> <li>limited to 60 s switching at zero current maximum</li> <li>limited to 60 s switching at zero current maximum</li> <li>limited to 60 s switching at zero current maximum</li> <li>limited to 60 s switching at zero current maximum</li> <li>limited to 60 s switching at zero current maximum</li> <li>limited to 60 s switching at zero current maximum</li> <li>limited to 60 s switching at zero current maximum</li> <li>limited to 60 s switching at zero current maximum</li> <li>limited to 60 s swit</li></ul>	operating power for approx. 200000 operating cycles at AC-	
• at 690 V rated value  operating apparent power at AC-6a  • up to 230 V for current peak value n=20 rated value • up to 400 V for current peak value n=20 rated value • up to 500 V for current peak value n=20 rated value • up to 690 V for current peak value n=20 rated value • up to 690 V for current peak value n=20 rated value • up to 230 V for current peak value n=30 rated value • up to 400 V for current peak value n=30 rated value • up to 500 V for current peak value n=30 rated value • up to 500 V for current peak value n=30 rated value • up to 690 V for current peak value n=30 rated value • up to 690 V for current peak value n=30 rated value • up to 690 V for current peak value n=30 rated value • limited to 1 s switching at zero current maximum • limited to 1 s switching at zero current maximum • limited to 10 s switching at zero current maximum • limited to 30 s switching at zero current maximum • limited to 60 s switching at zero current maximum • limited to 60 s switching at zero current maximum • limited to 60 s switching at zero current maximum • limited to 60 s switching at zero current maximum • limited to 60 s switching at zero current maximum • limited to 60 s switching at zero current maximum • limited to 60 s switching at zero current maximum • limited to 60 s switching at zero current maximum • limited to 60 s switching at zero current maximum • limited to 60 s switching at zero current maximum • limited to 60 s switching at zero current maximum • limited to 60 s switching at zero current maximum • limited to 60 s switching at zero current maximum • limited to 60 s switching at zero current maximum • limited to 60 s switching at zero current maximum • limited to 60 s switching at zero current maximum	4	
operating apparent power at AC-6a  • up to 230 V for current peak value n=20 rated value • up to 400 V for current peak value n=20 rated value • up to 500 V for current peak value n=20 rated value • up to 690 V for current peak value n=20 rated value • up to 690 V for current peak value n=20 rated value • up to 230 V for current peak value n=30 rated value • up to 400 V for current peak value n=30 rated value • up to 500 V for current peak value n=30 rated value • up to 500 V for current peak value n=30 rated value • up to 690 V for current peak value n=30 rated value • up to 500 V for current peak value n=30 rated value • up to 690 V for current peak value n=30 rated value • up to 690 V for current peak value n=30 rated value • binot-time withstand current in cold operating state up to 40 °C • limited to 1 s switching at zero current maximum • limited to 5 s switching at zero current maximum • limited to 10 s switching at zero current maximum • limited to 10 s switching at zero current maximum • limited to 60 s switching at zero current maximum • limited to 60 s switching at zero current maximum • limited to 60 s switching at zero current maximum  199 A; Use minimum cross-section acc. to AC-1 rated value • limited to 60 s switching at zero current maximum  162 A; Use minimum cross-section acc. to AC-1 rated value  163 A; Use minimum cross-section acc. to AC-1 rated value  164 A; Use minimum cross-section acc. to AC-1 rated value		
up to 230 V for current peak value n=20 rated value up to 400 V for current peak value n=20 rated value up to 500 V for current peak value n=20 rated value up to 690 V for current peak value n=20 rated value 25 kVA  operating apparent power at AC-6a up to 230 V for current peak value n=30 rated value up to 400 V for current peak value n=30 rated value up to 500 V for current peak value n=30 rated value up to 690 V for current peak value n=30 rated value up to 500 V for current peak value n=30 rated value 25 kVA  8.1 kVA up to 500 V for current peak value n=30 rated value 25 kVA  short-time withstand current in cold operating state up to 40 °C  limited to 1 s switching at zero current maximum limited to 10 s switching at zero current maximum limited to 10 s switching at zero current maximum limited to 30 s switching at zero current maximum limited to 60 s switching at zero current maximum limited to 60 s switching at zero current maximum limited to 60 s switching at zero current maximum limited to 60 s switching at zero current maximum limited to 60 s switching at zero current maximum limited to 60 s switching at zero current maximum limited to 60 s switching at zero current maximum limited to 60 s switching at zero current maximum limited to 60 s switching at zero current maximum limited to 60 s switching at zero current maximum limited to 60 s switching at zero current maximum limited to 60 s switching at zero current maximum limited to 60 s switching at zero current maximum limited to 60 s switching at zero current maximum limited to 60 s switching at zero current maximum limited to 60 s switching at zero current maximum limited to 60 s switching at zero current maximum limited to 60 s switching at zero current maximum		10.3 kW
<ul> <li>up to 400 V for current peak value n=20 rated value</li> <li>up to 500 V for current peak value n=20 rated value</li> <li>up to 690 V for current peak value n=20 rated value</li> <li>up to 690 V for current peak value n=30 rated value</li> <li>up to 230 V for current peak value n=30 rated value</li> <li>up to 400 V for current peak value n=30 rated value</li> <li>up to 500 V for current peak value n=30 rated value</li> <li>up to 690 V for current peak value n=30 rated value</li> <li>up to 690 V for current peak value n=30 rated value</li> <li>short-time withstand current in cold operating state up to 40 °C</li> <li>limited to 1 s switching at zero current maximum</li> <li>limited to 5 s switching at zero current maximum</li> <li>limited to 10 s switching at zero current maximum</li> <li>limited to 30 s switching at zero current maximum</li> <li>limited to 60 s switching at zero current maximum</li> <li>limited to 60 s switching at zero current maximum</li> <li>limited to 60 s switching at zero current maximum</li> <li>limited to 60 s switching at zero current maximum</li> <li>limited to 60 s switching at zero current maximum</li> <li>limited to 60 s switching at zero current maximum</li> <li>limited to 60 s switching at zero current maximum</li> <li>limited to 60 s switching at zero current maximum</li> <li>limited to 60 s switching at zero current maximum</li> <li>limited to 60 s switching at zero current maximum</li> <li>limited to 60 s switching at zero current maximum</li> <li>limited to 60 s switching frequency</li> <li>at AC</li> <li>5 000 1/h</li> </ul>		
up to 500 V for current peak value n=20 rated value     up to 690 V for current peak value n=20 rated value     up to 690 V for current peak value n=30 rated value     up to 230 V for current peak value n=30 rated value     up to 400 V for current peak value n=30 rated value     up to 500 V for current peak value n=30 rated value     up to 690 V for current peak value n=30 rated value     up to 690 V for current peak value n=30 rated value     up to 690 V for current peak value n=30 rated value     short-time withstand current in cold operating state up to 40 °C      ilmited to 1 s switching at zero current maximum     ilmited to 5 s switching at zero current maximum     ilmited to 10 s switching at zero current maximum     ilmited to 30 s switching at zero current maximum     ilmited to 60 s switching at zero current maximum     ilmited to 60 s switching at zero current maximum     ilmited to 60 s switching at zero current maximum     ilmited to 60 s switching at zero current maximum     ilmited to 60 s switching at zero current maximum     ilmited to 60 s switching at zero current maximum     ilmited to 60 s switching at zero current maximum     ilmited to 60 s switching at zero current maximum     ilmited to 60 s switching at zero current maximum     ilmited to 60 s switching at zero current maximum     ilmited to 60 s switching at zero current maximum     ilmited to 60 s switching at zero current maximum     ilmited to 60 s switching at zero current maximum     ilmited to 60 s switching at zero current maximum     ilmited to 60 s switching frequency     ilmited to 60 s switching at zero current maximum     ilmited to 60 s switching at zero current maximum     ilmited to 60 s switching at zero current maximum     ilmited to 60 s switching at zero current maximum     ilmited to 60 s switching at zero current maximum     ilmited to 60 s switching at zero current maximum     ilmited to 60 s switching at zero current maximum     ilmited to 60 s switching at zero current maximum     ilmited to 60 s switching	<ul> <li>up to 230 V for current peak value n=20 rated value</li> </ul>	
• up to 690 V for current peak value n=20 rated value      • up to 230 V for current peak value n=30 rated value     • up to 400 V for current peak value n=30 rated value     • up to 500 V for current peak value n=30 rated value     • up to 690 V for current peak value n=30 rated value     • up to 690 V for current peak value n=30 rated value     • limited to 1 s switching at zero current maximum     • limited to 5 s switching at zero current maximum     • limited to 10 s switching at zero current maximum     • limited to 30 s switching at zero current maximum     • limited to 60 s switching at zero current maximum     • limited to 60 s switching at zero current maximum     • limited to 60 s switching at zero current maximum     • limited to 60 s switching at zero current maximum     • limited to 60 s switching at zero current maximum     • limited to 60 s switching at zero current maximum     • limited to 60 s switching at zero current maximum     • limited to 60 s switching at zero current maximum     • limited to 60 s switching frequency     • at AC     5 000 1/h		
operating apparent power at AC-6a  oup to 230 V for current peak value n=30 rated value oup to 400 V for current peak value n=30 rated value oup to 500 V for current peak value n=30 rated value oup to 690 V for current peak value n=30 rated value oup to 690 V for current peak value n=30 rated value 25 kVA  short-time withstand current in cold operating state up to 40 °C  olimited to 1 s switching at zero current maximum olimited to 5 s switching at zero current maximum olimited to 10 s switching at zero current maximum olimited to 10 s switching at zero current maximum olimited to 30 s switching at zero current maximum olimited to 30 s switching at zero current maximum olimited to 60 s switching at zero current maximum olimited to 60 s switching at zero current maximum 162 A; Use minimum cross-section acc. to AC-1 rated value olimited to 60 s switching at zero current maximum 162 A; Use minimum cross-section acc. to AC-1 rated value no-load switching frequency output of the AC-1 for the following frequency output output output 18.5 kVA 18.5 kVA 25 kVA  Short-time withstand current in cold operating state up to 48.7 kVA 48.9 kVA		
<ul> <li>up to 230 V for current peak value n=30 rated value</li> <li>up to 400 V for current peak value n=30 rated value</li> <li>up to 500 V for current peak value n=30 rated value</li> <li>up to 690 V for current peak value n=30 rated value</li> <li>up to 690 V for current peak value n=30 rated value</li> <li>t8.5 kVA</li> <li>up to 690 V for current peak value n=30 rated value</li> <li>short-time withstand current in cold operating state up to 40 °C</li> <li>limited to 1 s switching at zero current maximum</li> <li>limited to 5 s switching at zero current maximum</li> <li>limited to 10 s switching at zero current maximum</li> <li>limited to 30 s switching at zero current maximum</li> <li>limited to 60 s switching at zero current maximum</li> <li>limited to 60 s switching at zero current maximum</li> <li>limited to 60 s switching at zero current maximum</li> <li>limited to 60 s switching at zero current maximum</li> <li>limited to 60 s switching at zero current maximum</li> <li>limited to 60 s switching at zero current maximum</li> <li>limited to 60 s switching at zero current maximum</li> <li>limited to 60 s switching at zero current maximum</li> <li>limited to 60 s switching at zero current maximum</li> <li>limited to 60 s switching at zero current maximum</li> <li>limited to 60 s switching at zero current maximum</li> <li>limited to 60 s switching at zero current maximum</li> <li>limited to 60 s switching at zero current maximum</li> <li>limited to 60 s switching at zero current maximum</li> <li>limited to 60 s switching at zero current maximum</li> <li>limited to 60 s switching at zero current maximum</li> <li>limited to 60 s switching at zero current maximum</li> <li>limited to 60 s switching at zero current maximum</li> <li>limited to 60 s switching at zero current maximum</li> <li>limited to 60 s switching at zero current maximum</li> <li>limited to 60 s switching at zero current maximum</li> <li>limited to 60 s switching at zero current maximum</li> <li>limited to 60 s switching at zero current maxim</li></ul>		25 kVA
<ul> <li>up to 400 V for current peak value n=30 rated value</li> <li>up to 500 V for current peak value n=30 rated value</li> <li>up to 690 V for current peak value n=30 rated value</li> <li>short-time withstand current in cold operating state up to 40 °C</li> <li>limited to 1 s switching at zero current maximum</li> <li>limited to 5 s switching at zero current maximum</li> <li>limited to 10 s switching at zero current maximum</li> <li>limited to 30 s switching at zero current maximum</li> <li>limited to 60 s switching at zero current maximum</li> <li>limited to 60 s switching at zero current maximum</li> <li>limited to 60 s switching at zero current maximum</li> <li>limited to 60 s switching at zero current maximum</li> <li>limited to 60 s switching at zero current maximum</li> <li>limited to 60 s switching at zero current maximum</li> <li>limited to 60 s switching at zero current maximum</li> <li>limited to 60 s switching at zero current maximum</li> <li>limited to 60 s switching at zero current maximum</li> <li>limited to 60 s switching at zero current maximum</li> <li>limited to 60 s switching at zero current maximum</li> <li>limited to 60 s switching at zero current maximum</li> <li>limited to 60 s switching at zero current maximum</li> <li>limited to 60 s switching at zero current maximum</li> <li>limited to 60 s switching at zero current maximum</li> <li>limited to 60 s switching at zero current maximum</li> <li>limited to 60 s switching at zero current maximum</li> <li>limited to 60 s switching at zero current maximum</li> <li>limited to 60 s switching at zero current maximum</li> <li>limited to 60 s switching at zero current maximum</li> <li>limited to 60 s switching at zero current maximum</li> <li>limited to 60 s switching at zero current maximum</li> <li>limited to 60 s switching at zero current maximum</li> <li>limited to 60 s switching at zero current maximum</li> <li>limited to 60 s switching at zero current maximum</li> <li>limited to 60 s switching at zero current maximum</li> <li>limited to 6</li></ul>		
up to 500 V for current peak value n=30 rated value     up to 690 V for current peak value n=30 rated value      short-time withstand current in cold operating state up to 40 °C      limited to 1 s switching at zero current maximum     limited to 5 s switching at zero current maximum     limited to 10 s switching at zero current maximum     limited to 30 s switching at zero current maximum     limited to 60 s switching at zero current maximum     limited to 60 s switching at zero current maximum     limited to 60 s switching at zero current maximum     loof 30 s switching at zero current maximum     limited to 60 s switching at zero current maximum     loof 30 s switching at zero current maximum     loof 4 S S S S S S S S S S S S S S S S S S		
<ul> <li>up to 690 V for current peak value n=30 rated value</li> <li>short-time withstand current in cold operating state up to 40 °C</li> <li>limited to 1 s switching at zero current maximum</li> <li>limited to 5 s switching at zero current maximum</li> <li>limited to 10 s switching at zero current maximum</li> <li>limited to 30 s switching at zero current maximum</li> <li>limited to 30 s switching at zero current maximum</li> <li>limited to 60 s switching at zero current maximum</li> <li>limited to 60 s switching at zero current maximum</li> <li>limited to 60 s switching frequency</li> <li>at AC</li> <li>5 000 1/h</li> <li>operating frequency</li> </ul>		
short-time withstand current in cold operating state up to 40 °C  • limited to 1 s switching at zero current maximum  • limited to 5 s switching at zero current maximum  • limited to 10 s switching at zero current maximum  • limited to 30 s switching at zero current maximum  • limited to 30 s switching at zero current maximum  • limited to 60 s switching at zero current maximum  • limited to 60 s switching at zero current maximum  • limited to 60 s switching at zero current maximum  • limited to 60 s switching frequency  • at AC	·	
Ilimited to 1 s switching at zero current maximum     Ilimited to 5 s switching at zero current maximum     Ilimited to 10 s switching at zero current maximum     Ilimited to 30 s switching at zero current maximum     Ilimited to 60 s switching at zero current maximum     Ilimited to 60 s switching at zero current maximum     Ilimited to 60 s switching at zero current maximum     Ilimited to 60 s switching at zero current maximum     Ino-load switching frequency     at AC     Inated value     Ino-load switching frequency     at AC     Ino 1/h	·	25 kVA
<ul> <li>limited to 5 s switching at zero current maximum</li> <li>limited to 10 s switching at zero current maximum</li> <li>limited to 30 s switching at zero current maximum</li> <li>limited to 60 s switching at zero current maximum</li> <li>limited to 60 s switching at zero current maximum</li> <li>limited to 60 s switching frequency</li> <li>at AC</li> <li>operating frequency</li> </ul>		
<ul> <li>limited to 10 s switching at zero current maximum</li> <li>limited to 30 s switching at zero current maximum</li> <li>limited to 60 s switching at zero current maximum</li> <li>limited to 60 s switching at zero current maximum</li> <li>no-load switching frequency</li> <li>at AC</li> <li>5 000 1/h</li> <li>operating frequency</li> </ul>	<ul> <li>limited to 1 s switching at zero current maximum</li> </ul>	
<ul> <li>limited to 30 s switching at zero current maximum</li> <li>limited to 60 s switching at zero current maximum</li> <li>no-load switching frequency</li> <li>at AC</li> <li>to AC-1 rated value</li> <li>5 000 1/h</li> <li>operating frequency</li> </ul>	<ul> <li>limited to 5 s switching at zero current maximum</li> </ul>	
<ul> <li>limited to 60 s switching at zero current maximum</li> <li>no-load switching frequency</li> <li>at AC</li> <li>operating frequency</li> </ul> 5 000 1/h	<ul> <li>limited to 10 s switching at zero current maximum</li> </ul>	
no-load switching frequency  • at AC  operating frequency  5 000 1/h	<ul> <li>limited to 30 s switching at zero current maximum</li> </ul>	
• at AC 5 000 1/h  operating frequency	● limited to 60 s switching at zero current maximum	162 A; Use minimum cross-section acc. to AC-1 rated value
operating frequency	no-load switching frequency	
		5 000 1/h
• at AC-1 maximum 1 000 1/h		
	• at AC-1 maximum	1 000 1/h

- at AC 2 mayimum	750.4/b
• at AC-2 maximum	750 1/h
• at AC-3 maximum	750 1/h
at AC-3e maximum	750 1/h
at AC-4 maximum	250 1/h
Control circuit/ Control	
type of voltage of the control supply voltage	AC
control supply voltage at AC	
at 50 Hz rated value	230 V
at 60 Hz rated value	230 V
operating range factor control supply voltage rated value of magnet coil at AC	
● at 50 Hz	0.8 1.1
• at 60 Hz	0.85 1.1
apparent pick-up power of magnet coil at AC	
• at 50 Hz	81 VA
• at 60 Hz	79 VA
inductive power factor with closing power of the coil	
• at 50 Hz	0.72
• at 60 Hz	0.74
apparent holding power of magnet coil at AC	
• at 50 Hz	10.5 VA
• at 60 Hz	8.5 VA
inductive power factor with the holding power of the coil	
• at 50 Hz	0.25
• at 60 Hz	0.28
closing delay	
• at AC	8 40 ms
opening delay	
• at AC	4 16 ms
arcing time	10 10 ms
control version of the switch operating mechanism	Standard A1 - A2
Auxiliary circuit	1
number of NC contacts for auxiliary contacts instantaneous contact	1
number of NC contacts for auxiliary contacts instantaneous	1
number of NC contacts for auxiliary contacts instantaneous contact number of NO contacts for auxiliary contacts instantaneous	
number of NC contacts for auxiliary contacts instantaneous contact number of NO contacts for auxiliary contacts instantaneous contact	1
number of NC contacts for auxiliary contacts instantaneous contact number of NO contacts for auxiliary contacts instantaneous contact operational current at AC-12 maximum	1
number of NC contacts for auxiliary contacts instantaneous contact number of NO contacts for auxiliary contacts instantaneous contact operational current at AC-12 maximum operational current at AC-15	1 10 A
number of NC contacts for auxiliary contacts instantaneous contact number of NO contacts for auxiliary contacts instantaneous contact operational current at AC-12 maximum operational current at AC-15  • at 230 V rated value	1 10 A 10 A
number of NC contacts for auxiliary contacts instantaneous contact number of NO contacts for auxiliary contacts instantaneous contact operational current at AC-12 maximum  operational current at AC-15  • at 230 V rated value • at 400 V rated value	1 10 A 10 A 3 A
number of NC contacts for auxiliary contacts instantaneous contact number of NO contacts for auxiliary contacts instantaneous contact operational current at AC-12 maximum  operational current at AC-15  • at 230 V rated value • at 400 V rated value • at 500 V rated value	1 10 A 10 A 3 A 2 A
number of NC contacts for auxiliary contacts instantaneous contact  number of NO contacts for auxiliary contacts instantaneous contact  operational current at AC-12 maximum  operational current at AC-15  • at 230 V rated value  • at 400 V rated value  • at 500 V rated value  • at 690 V rated value	1 10 A 10 A 3 A 2 A
number of NC contacts for auxiliary contacts instantaneous contact  number of NO contacts for auxiliary contacts instantaneous contact  operational current at AC-12 maximum  operational current at AC-15  • at 230 V rated value • at 400 V rated value • at 500 V rated value • at 690 V rated value  operational current at DC-12	1 10 A 10 A 3 A 2 A 1 A
number of NC contacts for auxiliary contacts instantaneous contact  number of NO contacts for auxiliary contacts instantaneous contact  operational current at AC-12 maximum  operational current at AC-15  • at 230 V rated value  • at 400 V rated value  • at 500 V rated value  • at 690 V rated value  operational current at DC-12  • at 24 V rated value	1 10 A 10 A 3 A 2 A 1 A
number of NC contacts for auxiliary contacts instantaneous contact number of NO contacts for auxiliary contacts instantaneous contact operational current at AC-12 maximum  operational current at AC-15  • at 230 V rated value • at 400 V rated value • at 500 V rated value • at 690 V rated value  operational current at DC-12 • at 24 V rated value • at 48 V rated value	1 10 A 10 A 3 A 2 A 1 A 10 A
number of NC contacts for auxiliary contacts instantaneous contact  number of NO contacts for auxiliary contacts instantaneous contact  operational current at AC-12 maximum  operational current at AC-15  • at 230 V rated value  • at 400 V rated value  • at 500 V rated value  • at 690 V rated value  operational current at DC-12  • at 24 V rated value  • at 48 V rated value  • at 60 V rated value  • at 60 V rated value	1 10 A 10 A 3 A 2 A 1 A 10 A 6 A
number of NC contacts for auxiliary contacts instantaneous contact  number of NO contacts for auxiliary contacts instantaneous contact  operational current at AC-12 maximum  operational current at AC-15  • at 230 V rated value • at 400 V rated value • at 500 V rated value • at 690 V rated value  operational current at DC-12  • at 24 V rated value • at 48 V rated value • at 60 V rated value • at 60 V rated value • at 110 V rated value	1 10 A 10 A 3 A 2 A 1 A 10 A 6 A 6 A 6 A 3 A
number of NC contacts for auxiliary contacts instantaneous contact  number of NO contacts for auxiliary contacts instantaneous contact  operational current at AC-12 maximum  operational current at AC-15  • at 230 V rated value • at 400 V rated value • at 500 V rated value • at 690 V rated value  operational current at DC-12  • at 24 V rated value • at 48 V rated value • at 60 V rated value • at 110 V rated value • at 110 V rated value • at 125 V rated value	1 10 A 10 A 3 A 2 A 1 A 10 A 6 A 6 A 6 A 3 A 2 A
number of NC contacts for auxiliary contacts instantaneous contact  number of NO contacts for auxiliary contacts instantaneous contact  operational current at AC-12 maximum  operational current at AC-15  • at 230 V rated value • at 400 V rated value • at 500 V rated value • at 690 V rated value  operational current at DC-12  • at 24 V rated value • at 48 V rated value • at 60 V rated value • at 110 V rated value • at 125 V rated value • at 125 V rated value • at 220 V rated value	1 10 A 10 A 3 A 2 A 1 A  10 A 6 A 6 A 3 A 2 A 1 A
number of NC contacts for auxiliary contacts instantaneous contact  number of NO contacts for auxiliary contacts instantaneous contact  operational current at AC-12 maximum  operational current at AC-15  • at 230 V rated value • at 400 V rated value • at 500 V rated value • at 690 V rated value  operational current at DC-12  • at 24 V rated value • at 48 V rated value • at 60 V rated value • at 110 V rated value • at 125 V rated value • at 220 V rated value • at 600 V rated value • at 600 V rated value	1 10 A 10 A 3 A 2 A 1 A  10 A 6 A 6 A 3 A 2 A 1 A
number of NC contacts for auxiliary contacts instantaneous contact  number of NO contacts for auxiliary contacts instantaneous contact  operational current at AC-12 maximum  operational current at AC-15  • at 230 V rated value • at 400 V rated value • at 500 V rated value • at 690 V rated value  operational current at DC-12  • at 24 V rated value • at 48 V rated value • at 60 V rated value • at 110 V rated value • at 125 V rated value • at 220 V rated value • at 600 V rated value	1 10 A 10 A 3 A 2 A 1 A  10 A 6 A 6 A 3 A 2 A 1 A 0.15 A
number of NC contacts for auxiliary contacts instantaneous contact  number of NO contacts for auxiliary contacts instantaneous contact  operational current at AC-12 maximum  operational current at AC-15  • at 230 V rated value • at 400 V rated value • at 690 V rated value  • at 690 V rated value  operational current at DC-12  • at 24 V rated value • at 48 V rated value • at 60 V rated value • at 110 V rated value • at 125 V rated value • at 220 V rated value • at 600 V rated value • at 600 V rated value • at 600 V rated value • at 220 V rated value • at 600 V rated value • at 600 V rated value • at 24 V rated value	1 10 A 10 A 3 A 2 A 1 A 10 A 6 A 6 A 6 A 3 A 2 A 1 A 0.15 A
number of NC contacts for auxiliary contacts instantaneous contact  number of NO contacts for auxiliary contacts instantaneous contact  operational current at AC-12 maximum  operational current at AC-15  • at 230 V rated value • at 400 V rated value • at 500 V rated value • at 690 V rated value  operational current at DC-12  • at 24 V rated value • at 48 V rated value • at 110 V rated value • at 125 V rated value • at 220 V rated value • at 600 V rated value • at 220 V rated value • at 24 V rated value • at 24 V rated value • at 25 V rated value • at 27 V rated value • at 28 V rated value • at 24 V rated value	1 10 A 10 A 3 A 2 A 1 A 10 A 6 A 6 A 6 A 3 A 2 A 1 A 0.15 A
number of NC contacts for auxiliary contacts instantaneous contact  number of NO contacts for auxiliary contacts instantaneous contact  operational current at AC-12 maximum  operational current at AC-15  • at 230 V rated value • at 400 V rated value • at 500 V rated value • at 690 V rated value  operational current at DC-12  • at 24 V rated value • at 48 V rated value • at 110 V rated value • at 125 V rated value • at 125 V rated value • at 220 V rated value • at 220 V rated value • at 24 V rated value • at 24 V rated value • at 48 V rated value • at 600 V rated value • at 600 V rated value • at 48 V rated value	1 10 A 10 A 3 A 2 A 1 A  10 A 6 A 6 A 3 A 2 A 1 A 0.15 A
number of NC contacts for auxiliary contacts instantaneous contact  number of NO contacts for auxiliary contacts instantaneous contact  operational current at AC-12 maximum  operational current at AC-15  • at 230 V rated value • at 400 V rated value • at 500 V rated value • at 690 V rated value  operational current at DC-12  • at 24 V rated value • at 48 V rated value • at 110 V rated value • at 125 V rated value • at 125 V rated value • at 220 V rated value • at 600 V rated value	1 10 A 10 A 3 A 2 A 1 A  10 A 6 A 6 A 3 A 2 A 1 A 0.15 A
number of NC contacts for auxiliary contacts instantaneous contact  number of NO contacts for auxiliary contacts instantaneous contact  operational current at AC-12 maximum  operational current at AC-15  • at 230 V rated value • at 400 V rated value • at 500 V rated value • at 690 V rated value  operational current at DC-12  • at 24 V rated value • at 48 V rated value • at 60 V rated value • at 110 V rated value • at 220 V rated value • at 220 V rated value • at 600 V rated value • at 110 V rated value	1 10 A 10 A 3 A 2 A 1 A  10 A 6 A 6 A 6 A 3 A 2 A 1 A 0.15 A  10 A 2 A 2 A 1 A 0.9 A
number of NC contacts for auxiliary contacts instantaneous contact  number of NO contacts for auxiliary contacts instantaneous contact  operational current at AC-12 maximum  operational current at AC-15  • at 230 V rated value • at 400 V rated value • at 690 V rated value  • at 690 V rated value  operational current at DC-12  • at 24 V rated value • at 48 V rated value • at 110 V rated value • at 125 V rated value • at 220 V rated value • at 600 V rated value • at 125 V rated value	1 10 A 10 A 3 A 2 A 1 A 10 A 6 A 6 A 6 A 3 A 2 A 1 A 0.15 A  10 A 2 A 2 A 1 A 0.9 A 0.3 A
number of NC contacts for auxiliary contacts instantaneous contact  number of NO contacts for auxiliary contacts instantaneous contact  operational current at AC-12 maximum  operational current at AC-15  • at 230 V rated value • at 400 V rated value • at 690 V rated value • at 690 V rated value  operational current at DC-12  • at 24 V rated value • at 48 V rated value • at 110 V rated value • at 125 V rated value • at 220 V rated value • at 600 V rated value • at 600 V rated value • at 600 V rated value • at 125 V rated value • at 24 V rated value • at 25 V rated value • at 25 V rated value • at 26 V rated value • at 27 V rated value • at 28 V rated value • at 190 V rated value • at 200 V rated value	1 10 A 10 A 3 A 2 A 1 A 10 A 6 A 6 A 6 A 3 A 2 A 1 A 0.15 A  10 A 2 A 2 A 1 A 0.9 A 0.3 A 0.1 A
number of NC contacts for auxiliary contacts instantaneous contact  number of NO contacts for auxiliary contacts instantaneous contact  operational current at AC-12 maximum  operational current at AC-15  • at 230 V rated value • at 400 V rated value • at 690 V rated value • at 690 V rated value  operational current at DC-12  • at 24 V rated value • at 48 V rated value • at 110 V rated value • at 125 V rated value • at 220 V rated value • at 600 V rated value • at 600 V rated value • at 600 V rated value • at 24 V rated value • at 125 V rated value • at 125 V rated value • at 125 V rated value • at 24 V rated value • at 24 V rated value • at 25 V rated value • at 25 V rated value • at 26 V rated value • at 27 V rated value • at 28 V rated value • at 29 V rated value • at 60 V rated value • at 60 V rated value • at 10 V rated value • at 100 V rated value	1 10 A 10 A 3 A 2 A 1 A 10 A 6 A 6 A 6 A 3 A 2 A 1 A 0.15 A  10 A 2 A 2 A 1 A 0.9 A 0.3 A 0.1 A

at 480 V rated value	34 A
at 600 V rated value	27 A
yielded mechanical performance [hp]	
<ul> <li>for single-phase AC motor</li> </ul>	
— at 110/120 V rated value	3 hp
— at 230 V rated value	5 hp
<ul> <li>◆ for 3-phase AC motor</li> </ul>	
<ul> <li>at 200/208 V rated value</li> </ul>	10 hp
<ul> <li>at 220/230 V rated value</li> </ul>	10 hp
— at 460/480 V rated value	25 hp
— at 575/600 V rated value	25 hp
contact rating of auxiliary contacts according to UL	A600 / P600
Short-circuit protection	
design of the fuse link	
<ul> <li>for short-circuit protection of the main circuit</li> </ul>	
<ul> <li>— with type of coordination 1 required</li> </ul>	gG: 125A (690V,100kA), aM: 50A (690V,100kA), BS88: 125A (415V,80kA)
<ul> <li>— with type of assignment 2 required</li> </ul>	gG: 50A (690V,100kA), aM: 25A (690V, 100kA), BS88: 50A (415V, 80kA)
for short-circuit protection of the auxiliary switch required	gG: 10 A (500 V, 1 kA)
Installation/ mounting/ dimensions	
mounting position	+/-180° rotation possible on vertical mounting surface; can be tilted forward and
<u> </u>	backward by +/- 22.5° on vertical mounting surface
fastening method	screw and snap-on mounting onto 35 mm DIN rail according to DIN EN 60715
height	85 mm
width	45 mm
depth	97 mm
required spacing	
with side-by-side mounting	
— forwards	10 mm
— upwards	10 mm
— downwards	10 mm
— at the side	0 mm
for grounded parts	
— forwards	10 mm
— upwards	10 mm
— at the side	6 mm
— downwards	10 mm
• for live parts	
— forwards	10 mm
— upwards	10 mm
— downwards	10 mm
— at the side	6 mm
Connections/ Terminals	O IIIIII
type of electrical connection	assess have become in all
• for main current circuit	screw-type terminals
for auxiliary and control circuit	screw-type terminals
at contactor for auxiliary contacts	Screw-type terminals
of magnet coil	Screw-type terminals
type of connectable conductor cross-sections	
for main contacts	
— solid	2x (1 2.5 mm²), 2x (2.5 10 mm²)
<ul><li>— solid</li><li>— solid or stranded</li></ul>	2x (1 2.5 mm²), 2x (2.5 10 mm²) 2x (1 2.5 mm²), 2x (2.5 10 mm²)
— solid or stranded	2x (1 2.5 mm²), 2x (2.5 10 mm²)
solid or stranded     finely stranded with core end processing	2x (1 2.5 mm²), 2x (2.5 10 mm²) 2x (1 2.5 mm²), 2x (2.5 6 mm²), 1x 10 mm²
<ul> <li>— solid or stranded</li> <li>— finely stranded with core end processing</li> <li>• for AWG cables for main contacts</li> </ul>	2x (1 2.5 mm²), 2x (2.5 10 mm²) 2x (1 2.5 mm²), 2x (2.5 6 mm²), 1x 10 mm²
— solid or stranded     — finely stranded with core end processing     • for AWG cables for main contacts  connectable conductor cross-section for main contacts	2x (1 2.5 mm²), 2x (2.5 10 mm²) 2x (1 2.5 mm²), 2x (2.5 6 mm²), 1x 10 mm² 2x (16 12), 2x (14 8)
— solid or stranded     — finely stranded with core end processing     • for AWG cables for main contacts  connectable conductor cross-section for main contacts     • solid	2x (1 2.5 mm²), 2x (2.5 10 mm²) 2x (1 2.5 mm²), 2x (2.5 6 mm²), 1x 10 mm² 2x (16 12), 2x (14 8) 1 10 mm²
solid or stranded finely stranded with core end processing  • for AWG cables for main contacts  connectable conductor cross-section for main contacts  • solid • stranded	2x (1 2.5 mm²), 2x (2.5 10 mm²) 2x (1 2.5 mm²), 2x (2.5 6 mm²), 1x 10 mm² 2x (16 12), 2x (14 8) 1 10 mm² 1 10 mm²
solid or stranded finely stranded with core end processing  • for AWG cables for main contacts  connectable conductor cross-section for main contacts  • solid  • stranded  • finely stranded with core end processing	2x (1 2.5 mm²), 2x (2.5 10 mm²) 2x (1 2.5 mm²), 2x (2.5 6 mm²), 1x 10 mm² 2x (16 12), 2x (14 8) 1 10 mm² 1 10 mm²
solid or stranded finely stranded with core end processing  • for AWG cables for main contacts  connectable conductor cross-section for main contacts  • solid  • stranded  • finely stranded with core end processing  connectable conductor cross-section for auxiliary contacts	2x (1 2.5 mm²), 2x (2.5 10 mm²) 2x (1 2.5 mm²), 2x (2.5 6 mm²), 1x 10 mm² 2x (16 12), 2x (14 8)  1 10 mm² 1 10 mm² 1 10 mm²

<ul> <li>for auxiliary contacts         <ul> <li>solid or stranded</li> <li>finely stranded with core end processing</li> <li>for AWG cables for auxiliary contacts</li> </ul> </li> <li>AWG number as coded connectable conductor cross section         <ul> <li>for main contacts</li> <li>8</li> </ul> </li> </ul>	
— finely stranded with core end processing  otherwise to a for AWG cables for auxiliary contacts  2x (0.5 1.5 mm²), 2x (0.75 2.5 mm²)  2x (20 16), 2x (18 14)  AWG number as coded connectable conductor cross section  otherwise for main contacts  16 8	
◆ for AWG cables for auxiliary contacts     2x (20 16), 2x (18 14)  AWG number as coded connectable conductor cross section     ◆ for main contacts  16 8	
AWG number as coded connectable conductor cross section  • for main contacts  16 8	
section  ● for main contacts  16 8	
for any illians contacts	
• for auxiliary contacts 20 14	
Safety related data	
product function	
• mirror contact according to IEC 60947-4-1 Yes	
• positively driven operation according to IEC 60947-5-1	
• suitable for safety function Yes	
suitability for use safety-related switching OFF  Yes	
service life maximum 20 a	
test wear-related service life necessary  Yes	
proportion of dangerous failures	
• with low demand rate according to SN 31920 40 %	
• with high demand rate according to SN 31920 73 %	
B10 value with high demand rate according to SN 31920 1 000 000	
failure rate [FIT] with low demand rate according to SN 100 FIT 31920	
ISO 13849	
device type according to ISO 13849-1 3	
overdimensioning according to ISO 13849-2 necessary  Yes	
IEC 61508	
safety device type according to IEC 61508-2 Type A	
Electrical Safety	
protection class IP on the front according to IEC 60529 IP20	
touch protection on the front according to IEC 60529 finger-safe, for vertical contact from the front	
Approvals Certificates	

## General Product Approval





Confirmation





<u>KC</u>

General Product Approval

EMV

**Functional Saftey** 

**Test Certificates** 

Marine / Shipping





Type Examination Certificate Special Test Certificate

Type Test Certificates/Test Report



Marine / Shipping









Confirmation

other

Miscellaneous

Railway

Environment

Special Test Certificate



Environmental Confirmations

Further information

Information on the packaging

https://support.industry.siemens.com/cs/ww/en/view/109813875

Information- and Downloadcenter (Catalogs, Brochures,...)

https://www.siemens.com/ic10

Industry Mall (Online ordering system)

https://mall.industry.siemens.com/mall/en/en/Catalog/product?mlfb=3RT2028-1AL20-Z W97

Cax online generator

http://support.automation.siemens.com/WW/CAXorder/default.aspx?lang=en&mlfb=3RT2028-1AL20-Z W97

Service&Support (Manuals, Certificates, Characteristics, FAQs,...)

https://support.industry.siemens.com/cs/ww/en/ps/3RT2028-1AL20-Z W97

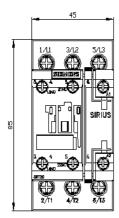
Image database (product images, 2D dimension drawings, 3D models, device circuit diagrams, EPLAN macros, ...) <a href="http://www.automation.siemens.com/bilddb/cax\_de.aspx?mlfb=3RT2028-1AL20-Z W97&lang=en">http://www.automation.siemens.com/bilddb/cax\_de.aspx?mlfb=3RT2028-1AL20-Z W97&lang=en</a>

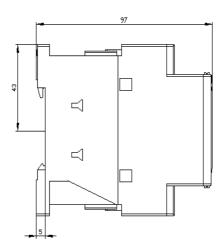
Characteristic: Tripping characteristics, I2t, Let-through current

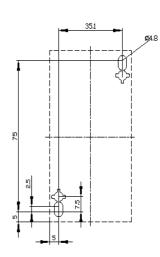
https://support.industry.siemens.com/cs/ww/en/ps/3RT2028-1AL20-Z W97/char

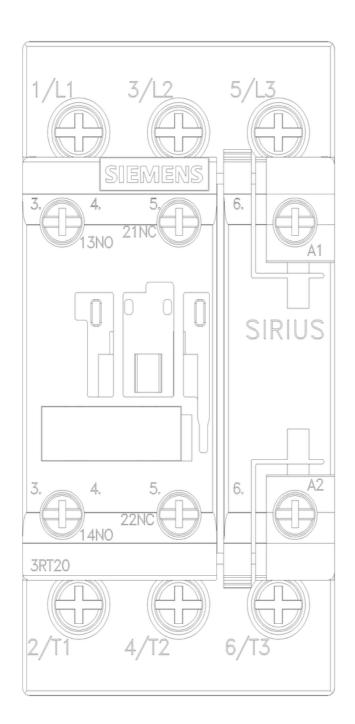
Further characteristics (e.g. electrical endurance, switching frequency)

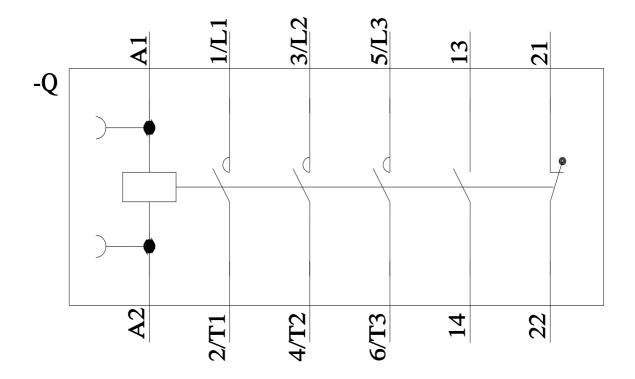
; 3RT2028-1AL20-Z W97&objecttype=14&gridview=view1











last modified: