3RT2047-1AB00-1AA0

Data sheet



power contactor, AC-3e/AC-3, 110 A, 55 kW / 400 V, 3-pole, 24 V AC, 50 Hz, auxiliary contacts: 1 NO + 1 NC, screw terminal, size: S3, upright mounting position

product brand name	SIRIUS
product designation	Power contactor
product type designation	3RT2
General technical data	
size of contactor	S3
product extension	
 function module for communication 	No
auxiliary switch	Yes
power loss [W] for rated value of the current	
 at AC in hot operating state 	23.7 W
 at AC in hot operating state per pole 	7.9 W
without load current share typical	7.3 W
type of calculation of power loss depending on pole	quadratic
insulation voltage	
 of main circuit with degree of pollution 3 rated value 	1 000 V
 of auxiliary circuit with degree of pollution 3 rated value 	690 V
surge voltage resistance	
of main circuit rated value	8 kV
of auxiliary circuit rated value	6 kV
maximum permissible voltage for protective separation between coil and main contacts according to EN 60947-1	690 V
shock resistance at rectangular impulse	
• at AC	10.3g / 5 ms, 6,.g / 10 ms
shock resistance with sine pulse	
• at AC	16.3g / 5 ms, 10.g / 10 ms
mechanical service life (operating cycles)	
of contactor typical	10 000 000
 of the contactor with added electronically optimized auxiliary switch block typical 	5 000 000
 of the contactor with added auxiliary switch block typical 	10 000 000
reference code according to IEC 81346-2	Q
Substance Prohibitance (Date)	
Weight	1.708 kg
Ambient conditions	
installation altitude at height above sea level maximum	2 000 m
ambient temperature	
during operation	-25 +60 °C
during storage	-55 +80 °C
relative humidity minimum	10 %
relative humidity at 55 °C according to IEC 60068-2-30 maximum	95 %

Environmental Footprit Environmental Product Declaration(EPD) Global Warming Potential [CO2 eq] total Global Warming Potential [CO2 eq] during manufacturing Global Warming Potential [CO2 eq] during operation Global Warming Potential [CO2 eq] during operation Global Warming Potential [CO2 eq] during operation Jays Main circuit number of poles for main current circuit number of NO contacts for main contacts operating voltage • at AC-3 rated value maximum • at AC-3 rated value maximum • at AC-3 rated value maximum • at AC-1 at 400 V at ambient temperature 40 °C rated value • up to 690 V at ambient temperature 40 °C rated value • at AC-3 — at 400 V rated value • at AC-3 — at 400 V rated value • at 690 V rated value • at AC-3e — at 400 V rated value • at AC-3e — at 400 V rated value • at AC-3e — at 400 V rated value • at AC-3e — at 400 V rated value • at AC-3e — at 400 V rated value • at AC-3e — at 400 V rated value • at AC-3e — at 400 V rated value • at AC-3e — at 400 V rated value • at AC-3e — at 400 V rated value • at AC-3e — at 400 V rated value • at AC-3e — at 400 V rated value • at AC-3e — at 400 V rated value • at AC-3e — at 400 V rated value • at AC-3e — at 400 V rated value • at AC-3e — at 400 V rated value • at AC-5e up to 690 V rated value • at AC-5e up to 690 V rated value • at AC-5e up to 690 V rated value • at AC-6a — up to 230 V for current peak value n=20 rated value • at AC-6a — up to 230 V for current peak value n=20 rated value • at AC-6a — up to 230 V for current peak value n=20 rated value • at AC-6a — up to 230 V for current peak value n=20 rated value • at AC-6a — up to 230 V for current peak value n=20 rated value	
Global Warming Potential [CO2 eq] total 405 kg	
Global Warming Potential [CO2 eq] during manufacturing 7.66 kg Global Warming Potential [CO2 eq] during operation 399 kg Global Warming Potential [CO2 eq] after end of life -1.19 kg Minin circuit number of poles for main current circuit 3 number of NO contacts for main contacts 3 operating voltage • at AC-3 rated value maximum 1000 V • at AC-3 rated value maximum 1000 V operational current • at AC-1 at 400 V at ambient temperature 40 °C rated value • at AC-1 at 400 V at ambient temperature 40 °C rated value — up to 690 V at ambient temperature 40 °C rated value — up to 690 V at ambient temperature 60 °C rated value — at 400 V rated value 110 A — at 690 V rated value 110 A — at 690 V rated value 98 A — at 1000 V rated value 30 A • at AC-3e — at 400 V rated value 110 A — at 690 V rated value 30 A • at AC-3e — at 400 V rated value 30 A • at AC-3e — at 400 V rated value 110 A — at 690 V rated value 30 A • at AC-3e — at 400 V rated value 30 A • at AC-3e — at 400 V rated value 98 A — at 1000 V rated value 98 A — at 1000 V rated value 98 A — at 400 V rated value 98 A — at 40-5e up to 690 V rated value 97 A • at AC-5a up to 690 V rated value 120 A • at AC-5a up to 690 V rated value 120 A • at AC-5a up to 690 V rated value 110 A • at AC-5a up to 690 V rated value 120 A • at AC-5a up to 690 V rated value 110 A	
Global Warming Potential (CO2 eq) during operation 399 kg Global Warming Potential (CO2 eq) after end of life -1.19 kg Main circuit number of poles for main current circuit 3 number of NO contacts for main contacts 3 operating voltage • at AC-3 rated value maximum 1 000 V • at AC-3 rated value maximum 1 000 V operational current • at AC-1 at 400 V at ambient temperature 40 °C rated value • at AC-1 — up to 690 V at ambient temperature 40 °C rated value — up to 690 V at ambient temperature 40 °C rated value — up to 690 V at ambient temperature 60 °C rated value — at 500 V rated value 110 A — at 500 V rated value 110 A — at 690 V rated value 98 A — at 1000 V rated value 98 A • at AC-3e — at 400 V rated value 110 A • at 690 V rated value 110 A • at 690 V rated value 98 A • at 1000 V rated value 110 A • at 690 V rated value 98 A • at AC-3e — at 400 V rated value 98 A • at AC-3e — at 400 V rated value 98 A • at AC-3e 100 V rated value 98 A • at AC-3e 100 V rated value 98 A • at AC-3e 100 V rated value 98 A • at AC-5a up to 690 V rated value 97 A • at AC-5a up to 690 V rated value 120 A • at AC-5b up to 400 V rated value 120 A • at AC-5b up to 690 V rated value 110 A • at AC-5b up to 690 V rated value 110 A • at AC-5b up to 690 V rated value 110 A	
Global Warming Potential [CO2 eq] after end of life Main circuit number of poles for main current circuit 3 3 1 1 1 1 1 1 1 1	
Main circuit number of poles for main current circuit 3 number of NO contacts for main contacts 3 operating voltage • at AC-3 rated value maximum 1 000 V • at AC-3e rated value maximum 1 000 V operational current • at AC-1 at 400 V at ambient temperature 40 °C rated value 130 A • at AC-1 — up to 690 V at ambient temperature 40 °C rated value 110 A — up to 690 V at ambient temperature 60 °C rated value 110 A • at AC-3 — at 400 V rated value 110 A — at 500 V rated value 110 A — at 690 V rated value 98 A — at 1000 V rated value 30 A • at AC-3e — at 400 V rated value 110 A — at 500 V rated value 110 A — at 690 V rated value 110 A — at 690 V rated value 10 A — at 400 V rated value 98 A — at 1000 V rated value 97 A • at AC-5a up to 690 V rated value 120 A • at AC-5b up to 400 V rated value 110 A • at AC-5b up to 400 V rated value 110 A	
number of poles for main current circuit number of NO contacts for main contacts operating voltage • at AC-3 rated value maximum • at AC-3e rated value maximum • at AC-1 at 400 V at ambient temperature 40 °C rated value • at AC-1 — up to 690 V at ambient temperature 40 °C rated value • up to 690 V at ambient temperature 60 °C rated value — up to 690 V at ambient temperature 60 °C rated value — at AC-3 — at 400 V rated value — at 500 V rated value — at 690 V rated value — at 1000 V rated value — at 400 V rated value — at 500 V rated value • at AC-3e — at 400 V rated value • at AC-3e — at 400 V rated value 110 A • at AC-3e — at 400 V rated value 98 A — at 1000 V rated value 98 A — at 400 V rated value 99 A • at AC-4 at 400 V rated value 99 A • at AC-5 aup to 690 V rated value • at AC-5 bup to 400 V rated value • at AC-5 bup to 400 V rated value • at AC-5 bup to 400 V rated value • at AC-5 bup to 400 V rated value • at AC-5 bup to 400 V rated value • at AC-5 bup to 400 V rated value • at AC-5 bup to 400 V rated value • at AC-5 bup to 400 V rated value • at AC-5 bup to 400 V rated value • at AC-5 bup to 400 V rated value • at AC-5 bup to 400 V rated value • at AC-5 bup to 400 V rated value	
number of NO contacts for main contacts operating voltage • at AC-3 rated value maximum • at AC-3e rated value maximum • at AC-1 at 400 V at ambient temperature 40 °C rated value • at AC-1 at 400 V at ambient temperature 40 °C rated value • at AC-1 — up to 690 V at ambient temperature 40 °C rated value — up to 690 V at ambient temperature 60 °C rated value — up to 690 V at ambient temperature 60 °C rated value • at AC-3 — at 400 V rated value • at 500 V rated value — at 500 V rated value — at 1000 V rated value • at AC-3e — at 400 V rated value • at AC-3e — at 400 V rated value • at AC-3e — at 400 V rated value • at AC-3e — at 400 V rated value • at AC-3e — at 400 V rated value 98 A • at AC-4 at 400 V rated value 98 A — at 1000 V rated value 110 A • at AC-5 aup to 690 V rated value • at AC-5a up to 690 V rated value • at AC-5b up to 400 V rated value • at AC-5b up to 400 V rated value • at AC-5b up to 400 V rated value • at AC-5b up to 400 V rated value • at AC-5b up to 400 V rated value • at AC-5b up to 400 V rated value • at AC-5b up to 400 V rated value • at AC-5b up to 400 V rated value • at AC-5b up to 400 V rated value	
operating voltage • at AC-3 rated value maximum • at AC-3e rated value maximum 1 000 V operational current • at AC-1 at 400 V at ambient temperature 40 °C rated value • at AC-1 — up to 690 V at ambient temperature 40 °C rated value — up to 690 V at ambient temperature 60 °C rated value — up to 690 V at ambient temperature 60 °C rated value — up to 690 V at ambient temperature 60 °C rated value • at AC-3 — at 400 V rated value — at 500 V rated value — at 690 V rated value — at 1000 V rated value • at AC-3e — at 400 V rated value — at 690 V rated value • at AC-3e — at 400 V rated value — at 690 V rated value — at 1000 V rated value • at AC-5 up to 690 V rated value • at AC-5a up to 690 V rated value • at AC-5b up to 690 V rated value • at AC-5b up to 690 V rated value • at AC-5b up to 690 V rated value • at AC-5b up to 690 V rated value • at AC-5b up to 690 V rated value • at AC-5b up to 690 V rated value	
■ at AC-3 rated value maximum ■ at AC-3e rated value maximum ■ at AC-1 ■ at AC-1 at 400 V at ambient temperature 40 °C rated value ● at AC-1 — up to 690 V at ambient temperature 40 °C rated value — up to 690 V at ambient temperature 60 °C rated value — up to 690 V at ambient temperature 60 °C rated value — up to 690 V at ambient temperature 60 °C rated value ● at AC-3 — at 400 V rated value — at 500 V rated value — at 690 V rated value — at 1000 V rated value ④ at AC-3e — at 400 V rated value ● at AC-3e — at 400 V rated value ● at AC-3e — at 400 V rated value ● at AC-3e — at 400 V rated value ● at AC-3e — at 400 V rated value 98 A ○ at AC-3e — at 400 V rated value 99 A ○ at AC-4 at 400 V rated value ○ at AC-5a up to 690 V rated value ● at AC-5a up to 690 V rated value ○ at AC-5b up to 400 V rated value ○ at AC-5b up to 400 V rated value ○ at AC-5b up to 400 V rated value ○ at AC-5b up to 400 V rated value ○ at AC-5b up to 400 V rated value ○ at AC-5b up to 400 V rated value ○ at AC-5b up to 400 V rated value ○ at AC-5b up to 400 V rated value ○ at AC-6a	
at AC-3e rated value maximum of at AC-1 at 400 V at ambient temperature 40 °C rated value at AC-1 up to 690 V at ambient temperature 40 °C rated value up to 690 V at ambient temperature 40 °C rated value up to 690 V at ambient temperature 60 °C rated value at AC-3 at AC-3 at AC-3 at 400 V rated value at 500 V rated value at 690 V rated value at AC-3e at 400 V rated value 110 A at AC-3e at AC-3e at 400 V rated value 110 A at AC-3e at AC-3e at AC-3e at AC-3e at AC-3e at AC-3e at AC-4 at 400 V rated value 98 A at 30 A at AC-3e at AC-4 at 400 V rated value 99 A at AC-5a up to 690 V rated value 110 A at AC-5a up to 690 V rated value 120 A at AC-5a at AC-5a up to 400 V rated value 110 A	
operational current • at AC-1 at 400 V at ambient temperature 40 °C rated value • at AC-1 — up to 690 V at ambient temperature 40 °C rated value — up to 690 V at ambient temperature 60 °C rated value — up to 690 V at ambient temperature 60 °C rated value • at AC-3 — at 400 V rated value — at 500 V rated value — at 690 V rated value — at 1000 V rated value • at AC-3e — at 400 V rated value 110 A • at AC-3e — at 400 V rated value 110 A — at 500 V rated value 98 A • at AC-4 at 400 V rated value 98 A — at 1000 V rated value 98 A • at AC-5a up to 690 V rated value 97 A • at AC-5a up to 690 V rated value 120 A • at AC-5a	
at AC-1 at 400 V at ambient temperature 40 °C rated value at AC-1 — up to 690 V at ambient temperature 40 °C rated value — up to 690 V at ambient temperature 60 °C rated value — up to 690 V at ambient temperature 60 °C rated value at AC-3 — at 400 V rated value — at 500 V rated value — at 690 V rated value — at 1000 V rated value at AC-3e — at 400 V rated value — at 500 V rated value — at 690 V rated value — at 1000 V rated value — at AC-5a up to 690 V rated value at AC-5a up to 690 V rated value 110 A at AC-5b up to 400 V rated value 110 A 110 A	
value • at AC-1 — up to 690 V at ambient temperature 40 °C rated value — up to 690 V at ambient temperature 60 °C rated value • at AC-3 — at 400 V rated value — at 500 V rated value — at 690 V rated value — at 1000 V rated value — at 400 V rated value — at 400 V rated value — at 690 V rated value — at 1000 V rated value — at 400 V rated value — at 500 V rated value — at 690 V rated value — at 1000 V rated value 98 A — at 1000 V rated value 99 A • at AC-5a up to 690 V rated value 120 A • at AC-5b up to 400 V rated value 110 A	
- up to 690 V at ambient temperature 40 °C rated value - up to 690 V at ambient temperature 60 °C rated value • at AC-3 - at 400 V rated value - at 500 V rated value - at 690 V rated value - at 1000 V rated value • at AC-3e - at 400 V rated value - at 1000 V rated value • at AC-3e - at 400 V rated value 110 A • at AC-3e - at 400 V rated value 110 A - at 500 V rated value 110 A - at 690 V rated value 110 A - at 690 V rated value 98 A - at 1000 V rated value 98 A - at 1000 V rated value 97 A • at AC-5a up to 690 V rated value 120 A • at AC-6a	
value — up to 690 V at ambient temperature 60 °C rated value ● at AC-3 — at 400 V rated value — at 500 V rated value — at 690 V rated value — at 1000 V rated value 98 A — at 1000 V rated value 30 A ● at AC-3e — at 400 V rated value — at 500 V rated value 110 A — at 500 V rated value 98 A	
value • at AC-3 — at 400 V rated value — at 500 V rated value — at 690 V rated value 98 A — at 1000 V rated value 30 A • at AC-3e — at 400 V rated value 110 A — at 500 V rated value 110 A — at 500 V rated value 110 A — at 690 V rated value 98 A — at 1000 V rated value 98 A • at AC-4 at 400 V rated value 99 A • at AC-5a up to 690 V rated value 120 A • at AC-5b up to 400 V rated value 110 A	
 — at 400 V rated value — at 500 V rated value — at 690 V rated value — at 1000 V rated value — at 1000 V rated value — at 400 V rated value — at 500 V rated value — at 500 V rated value — at 690 V rated value — at 1000 V rated value — at 1000 V rated value — at AC-4 at 400 V rated value 97 A • at AC-5a up to 690 V rated value • at AC-5b up to 400 V rated value • at AC-6a 	
- at 500 V rated value	
- at 690 V rated value 98 A - at 1000 V rated value 30 A • at AC-3e - at 400 V rated value 110 A - at 500 V rated value 98 A - at 690 V rated value 98 A - at 1000 V rated value 99 A - at 1000 V rated value 97 A • at AC-5a up to 690 V rated value 120 A • at AC-5b up to 400 V rated value 110 A • at AC-6a	
- at 1000 V rated value • at AC-3e - at 400 V rated value - at 500 V rated value - at 690 V rated value - at 1000 V rated value 98 A - at 1000 V rated value 97 A • at AC-5a up to 690 V rated value 110 A 110 A 120 A 130 A	
 at AC-3e at 400 V rated value at 500 V rated value at 690 V rated value at 1000 V rated value at AC-4 at 400 V rated value at AC-5a up to 690 V rated value at AC-5b up to 400 V rated value at AC-6a 	
- at 400 V rated value 110 A - at 500 V rated value 98 A - at 1000 V rated value 98 A - at 1000 V rated value 97 A • at AC-4 at 400 V rated value 97 A • at AC-5a up to 690 V rated value 120 A • at AC-6a	
- at 500 V rated value 110 A - at 690 V rated value 98 A - at 1000 V rated value 30 A • at AC-4 at 400 V rated value 97 A • at AC-5a up to 690 V rated value 120 A • at AC-5b up to 400 V rated value 110 A • at AC-6a	
- at 690 V rated value 98 A - at 1000 V rated value 30 A • at AC-4 at 400 V rated value 97 A • at AC-5a up to 690 V rated value 120 A • at AC-5b up to 400 V rated value 110 A	
- at 1000 V rated value • at AC-4 at 400 V rated value • at AC-5a up to 690 V rated value • at AC-5b up to 400 V rated value • at AC-6a 30 A 97 A 120 A 110 A	
 at AC-4 at 400 V rated value at AC-5a up to 690 V rated value at AC-5b up to 400 V rated value at AC-6a 	
 at AC-5a up to 690 V rated value at AC-5b up to 400 V rated value at AC-6a 	
at AC-5b up to 400 V rated value at AC-6a 110 A	
• at AC-6a	
— up to 230 V for current peak value n=20 rated value 98 A	
— up to 400 V for current peak value n=20 rated value 98 A	
— up to 500 V for current peak value n=20 rated value 98 A	
— up to 690 V for current peak value n=20 rated value 98 A	
• at AC-6a	
— up to 230 V for current peak value n=30 rated value 65.3 A	
— up to 400 V for current peak value n=30 rated value 65.3 A	
— up to 500 V for current peak value n=30 rated value 65.3 A	
— up to 690 V for current peak value n=30 rated value 65.3 A	
minimum cross-section in main circuit at maximum AC-1 rated value 50 mm²	
operational current for approx. 200000 operating cycles at AC-4	
• at 400 V rated value 46 A	
• at 690 V rated value 36 A	
operational current	
• at 1 current path at DC-1	
— at 24 V rated value 100 A	
— at 60 V rated value 60 A	
— at 110 V rated value 9 A	
— at 220 V rated value 2 A	
— at 440 V rated value 0.6 A	
— at 600 V rated value 0.4 A	
• with 2 current paths in series at DC-1	
— at 24 V rated value 100 A	
— at 60 V rated value 100 A	
— at 110 V rated value 100 A	
— at 220 V rated value 10 A	

— at 440 V rated value	1.8 A
— at 440 V rated value — at 600 V rated value	1.0 A
with 3 current paths in series at DC-1	
— at 24 V rated value	100 A
— at 60 V rated value	100 A
— at 110 V rated value	100 A
— at 220 V rated value	80 A
— at 440 V rated value	4.5 A
— at 440 V rated value — at 600 V rated value	2.6 A
	2.0 A
 at 1 current path at DC-3 at DC-5 at 24 V rated value 	40 A
	6 A
— at 60 V rated value	2.5 A
— at 110 V rated value	
— at 220 V rated value	1 A
— at 440 V rated value	0.15 A
— at 600 V rated value	0.06 A
with 2 current paths in series at DC-3 at DC-5	400.4
— at 24 V rated value	100 A
— at 60 V rated value	100 A
— at 110 V rated value	100 A
— at 220 V rated value	7 A
— at 440 V rated value	0.42 A
— at 600 V rated value	0.16 A
with 3 current paths in series at DC-3 at DC-5	400.4
— at 24 V rated value	100 A
— at 60 V rated value	100 A
— at 110 V rated value	100 A
— at 220 V rated value	35 A
— at 440 V rated value	0.8 A
— at 600 V rated value	0.35 A
operating power	EE 1944
at AC-2 at 400 V rated value at AC-3	55 kW
	20 MM
— at 230 V rated value	30 kW
— at 400 V rated value	55 kW
— at 500 V rated value	75 kW
— at 690 V rated value	90 kW
— at 1000 V rated value	37 kW
• at AC-3e	20 MM
— at 230 V rated value	30 kW
— at 400 V rated value	55 kW
— at 500 V rated value— at 690 V rated value	75 kW
	90 kW
— at 1000 V rated value operating power for approx. 200000 operating cycles at AC-	37 kW
4	
at 400 V rated value	24.3 kW
at 690 V rated value	32.9 kW
operating apparent power at AC-6a	
up to 230 V for current peak value n=20 rated value	39 kVA
• up to 400 V for current peak value n=20 rated value	67 kVA
up to 500 V for current peak value n=20 rated value	84 kVA
• up to 690 V for current peak value n=20 rated value	117 kVA
operating apparent power at AC-6a	
up to 230 V for current peak value n=30 rated value	26 kVA
• up to 400 V for current peak value n=30 rated value	45.2 kVA
up to 500 V for current peak value n=30 rated value	56.5 kVA
• up to 690 V for current peak value n=30 rated value	78 kVA
short-time withstand current in cold operating state up to	
40 °C	
 limited to 1 s switching at zero current maximum 	1 960 A; Use minimum cross-section acc. to AC-1 rated value

 limited to 5 s switching at zero current maximum 	1 502 A; Use minimum cross-section acc. to AC-1 rated value
limited to 10 s switching at zero current maximum	1 095 A; Use minimum cross-section acc. to AC-1 rated value
Ilmited to 30 s switching at zero current maximum	707 A; Use minimum cross-section acc. to AC-1 rated value
Ilmited to 60 s switching at zero current maximum	562 A; Use minimum cross-section acc. to AC-1 rated value
no-load switching frequency	302 A, Ose minimum cross-section acc. to AO-1 fated value
• at AC	5 000 1/h
operating frequency	3 000 1/11
• at AC-1 maximum	900 1/h
• at AC-2 maximum	350 1/h
• at AC-3 maximum	850 1/h
• at AC-3e maximum	850 1/h
• at AC-4 maximum	200 1/h
Control circuit/ Control	200 1/11
	AC
type of voltage of the control supply voltage	AC
control supply voltage at AC	041/
• at 50 Hz rated value	24 V
operating range factor control supply voltage rated value of magnet coil at AC	
● at 50 Hz	0.8 1.1
apparent pick-up power of magnet coil at AC	
● at 50 Hz	296 VA
inductive power factor with closing power of the coil • at 50 Hz	0.61
apparent holding power of magnet coil at AC	
• at 50 Hz	19 VA
inductive power factor with the holding power of the coil	
• at 50 Hz	0.38
closing delay	
• at AC	13 50 ms
opening delay	
• at AC	10 21 ms
arcing time	10 20 ms
control version of the switch operating mechanism	Standard A1 - A2
Auxiliary circuit	
number of NC contacts for auxiliary contacts instantaneous contact	1
number of NO contacts for auxiliary contacts instantaneous contact	1
operational current at AC-12 maximum	10 A
operational current at AC-15	
operational current at AC-13	
at 230 V rated value	6 A
•	6 A 3 A
• at 230 V rated value	
at 230 V rated valueat 400 V rated value	3 A
 at 230 V rated value at 400 V rated value at 500 V rated value 	3 A 2 A
 at 230 V rated value at 400 V rated value at 500 V rated value at 690 V rated value 	3 A 2 A
 at 230 V rated value at 400 V rated value at 500 V rated value at 690 V rated value operational current at DC-12	3 A 2 A 1 A
 at 230 V rated value at 400 V rated value at 500 V rated value at 690 V rated value operational current at DC-12 at 24 V rated value 	3 A 2 A 1 A
 at 230 V rated value at 400 V rated value at 500 V rated value at 690 V rated value operational current at DC-12 at 24 V rated value at 48 V rated value 	3 A 2 A 1 A 10 A 6 A
 at 230 V rated value at 400 V rated value at 500 V rated value at 690 V rated value operational current at DC-12 at 24 V rated value at 48 V rated value at 60 V rated value 	3 A 2 A 1 A 10 A 6 A 6 A
 at 230 V rated value at 400 V rated value at 500 V rated value at 690 V rated value operational current at DC-12 at 24 V rated value at 48 V rated value at 60 V rated value at 110 V rated value 	3 A 2 A 1 A 10 A 6 A 6 A 3 A
 at 230 V rated value at 400 V rated value at 500 V rated value at 690 V rated value operational current at DC-12 at 24 V rated value at 48 V rated value at 60 V rated value at 110 V rated value at 125 V rated value 	3 A 2 A 1 A 10 A 6 A 6 A 3 A 2 A
 at 230 V rated value at 400 V rated value at 500 V rated value at 690 V rated value operational current at DC-12 at 24 V rated value at 48 V rated value at 60 V rated value at 110 V rated value at 125 V rated value at 220 V rated value 	3 A 2 A 1 A 10 A 6 A 6 A 3 A 2 A 1 A
 at 230 V rated value at 400 V rated value at 500 V rated value at 690 V rated value operational current at DC-12 at 24 V rated value at 48 V rated value at 60 V rated value at 110 V rated value at 125 V rated value at 220 V rated value at 600 V rated value 	3 A 2 A 1 A 10 A 6 A 6 A 3 A 2 A 1 A
 at 230 V rated value at 400 V rated value at 500 V rated value at 690 V rated value operational current at DC-12 at 24 V rated value at 48 V rated value at 60 V rated value at 110 V rated value at 125 V rated value at 220 V rated value at 600 V rated value operational current at DC-13	3 A 2 A 1 A 10 A 6 A 6 A 3 A 2 A 1 A 0.15 A
 at 230 V rated value at 400 V rated value at 500 V rated value at 690 V rated value operational current at DC-12 at 24 V rated value at 48 V rated value at 60 V rated value at 110 V rated value at 125 V rated value at 220 V rated value at 600 V rated value operational current at DC-13 at 24 V rated value 	3 A 2 A 1 A 10 A 6 A 6 A 3 A 2 A 1 A 0.15 A
 at 230 V rated value at 400 V rated value at 500 V rated value at 690 V rated value operational current at DC-12 at 24 V rated value at 48 V rated value at 60 V rated value at 110 V rated value at 125 V rated value at 220 V rated value at 600 V rated value at 600 V rated value operational current at DC-13 at 24 V rated value at 48 V rated value operational current at DC-13 at 48 V rated value operational current at DC-13 at 48 V rated value 	3 A 2 A 1 A 10 A 6 A 6 A 3 A 2 A 1 A 0.15 A
 at 230 V rated value at 400 V rated value at 500 V rated value at 690 V rated value operational current at DC-12 at 24 V rated value at 48 V rated value at 60 V rated value at 110 V rated value at 125 V rated value at 220 V rated value at 600 V rated value at 600 V rated value at 600 V rated value at 24 V rated value at 24 V rated value at 48 V rated value at 60 V rated value at 60 V rated value 	3 A 2 A 1 A 10 A 6 A 6 A 3 A 2 A 1 A 0.15 A
 at 230 V rated value at 400 V rated value at 500 V rated value at 690 V rated value operational current at DC-12 at 24 V rated value at 48 V rated value at 60 V rated value at 110 V rated value at 125 V rated value at 220 V rated value at 600 V rated value at 600 V rated value operational current at DC-13 at 24 V rated value at 48 V rated value at 60 V rated value at 60 V rated value at 110 V rated value at 110 V rated value at 110 V rated value 	3 A 2 A 1 A 10 A 6 A 6 A 3 A 2 A 1 A 0.15 A 10 A 2 A 2 A 1 A
 at 230 V rated value at 400 V rated value at 500 V rated value at 690 V rated value operational current at DC-12 at 24 V rated value at 48 V rated value at 60 V rated value at 110 V rated value at 125 V rated value at 220 V rated value at 600 V rated value at 600 V rated value operational current at DC-13 at 24 V rated value at 48 V rated value at 60 V rated value at 60 V rated value at 110 V rated value 	3 A 2 A 1 A 10 A 6 A 6 A 3 A 2 A 1 A 0.15 A 10 A 2 A 2 A 1 A 0.9 A
 at 230 V rated value at 400 V rated value at 500 V rated value at 690 V rated value operational current at DC-12 at 24 V rated value at 48 V rated value at 60 V rated value at 110 V rated value at 125 V rated value at 220 V rated value at 600 V rated value at 600 V rated value operational current at DC-13 at 24 V rated value at 48 V rated value at 48 V rated value at 60 V rated value at 110 V rated value at 110 V rated value at 125 V rated value at 125 V rated value at 125 V rated value 	3 A 2 A 1 A 10 A 6 A 6 A 3 A 2 A 1 A 0.15 A 10 A 2 A 2 A 1 A 0.9 A 0.3 A

UL/CSA ratings	
full-load current (FLA) for 3-phase AC motor	
	00.4
• at 480 V rated value	96 A
at 600 V rated value	99 A
yielded mechanical performance [hp]	
 for single-phase AC motor 	
— at 110/120 V rated value	10 hp
— at 230 V rated value	20 hp
• for 3-phase AC motor	
 — at 200/208 V rated value 	30 hp
 at 220/230 V rated value 	40 hp
— at 460/480 V rated value	75 hp
 at 575/600 V rated value 	100 hp
contact rating of auxiliary contacts according to UL	A600 / P600
Short-circuit protection	
design of the fuse link	
for short-circuit protection of the main circuit	
with type of coordination 1 required	gG: 250 A (690 V, 100 kA), aM: 160 A (690 V, 100 kA), BS88: 200 A (415 V, 80 kA)
— with type of assignment 2 required	gG: 200A (690V,100kA), aM: 100A (690V,100kA), BS88: 160A (415V,80kA)
for short-circuit protection of the auxiliary switch required	gG: 10 A (500 V, 1 kA)
	90. 10 A (000 V, 1 KA)
Installation/ mounting/ dimensions	
mounting position	standing, on horizontal mounting surface
fastening method	screw and snap-on mounting onto 35 mm DIN rail according to DIN EN 60715
height	140 mm
width	70 mm
depth	152 mm
required spacing	
with side-by-side mounting	
— forwards	20 mm
— upwards	10 mm
— downwards	10 mm
— at the side	0 mm
for grounded parts	
— forwards	20 mm
— upwards	10 mm
— at the side	10 mm
— downwards	10 mm
• for live parts	10 mm
·	20
— forwards	20 mm
— upwards	10 mm
— downwards	10 mm
— at the side	10 mm
Connections/ Terminals	
type of electrical connection	
for main current circuit	screw-type terminals
 for auxiliary and control circuit 	screw-type terminals
 at contactor for auxiliary contacts 	Screw-type terminals
• of magnet coil	Screw-type terminals
type of connectable conductor cross-sections	
• for main contacts	
 finely stranded with core end processing 	2x (2.5 35 mm²), 1x (2.5 50 mm²)
for AWG cables for main contacts	2x (10 1/0), 1x (10 2)
connectable conductor cross-section for main contacts	, ,
• solid	2.5 16 mm²
• stranded	6 70 mm²
finely stranded with core end processing	2.5 50 mm²
connectable conductor cross-section for auxiliary contacts	05 05 3
 solid or stranded 	0.5 2.5 mm²
	0.5 0.52
finely stranded with core end processing type of connectable conductor cross-sections	0.5 2.5 mm²

• for auxiliary contacts	
— solid or stranded	2x (0.5 1.5 mm²), 2x (0.75 2.5 mm²)
 finely stranded with core end processing 	2x (0.5 1.5 mm²), 2x (0.75 2.5 mm²)
 for AWG cables for auxiliary contacts 	2x (20 16), 2x (18 14)
AWG number as coded connectable conductor cross section	
 for main contacts 	10 2
 for auxiliary contacts 	20 14
Safety related data	
product function	
 mirror contact according to IEC 60947-4-1 	Yes
 positively driven operation according to IEC 60947-5-1 	No
 suitable for safety function 	Yes
suitability for use safety-related switching OFF	Yes
service life maximum	20 a
test wear-related service life necessary	Yes
proportion of dangerous failures	
 with low demand rate according to SN 31920 	40 %
 with high demand rate according to SN 31920 	73 %
B10 value with high demand rate according to SN 31920	1 000 000
failure rate [FIT] with low demand rate according to SN 31920	100 FIT
ISO 13849	
device type according to ISO 13849-1	3
overdimensioning according to ISO 13849-2 necessary	Yes
IEC 61508	
safety device type according to IEC 61508-2	Type A
Electrical Safety	
protection class IP on the front according to IEC 60529	IP20
touch protection on the front according to IEC 60529	finger-safe, for vertical contact from the front
Approvals Certificates	
	_

General Product Approval





Confirmation





<u>KC</u>

General Product Approval

EMV

Functional Saftey

Test Certificates

Marine / Shipping





Type Examination Certificate Special Test Certificate

Type Test Certificates/Test Report



Marine / Shipping









Confirmation

other

Special Test Certificate

Railway

Dangerous goods

Environment

Transport Information



Environmental Confirmations

Further information

Information on the packaging

https://support.industry.siemens.com/cs/ww/en/view/109813875

Information- and Downloadcenter (Catalogs, Brochures,...)

https://www.siemens.com/ic10

Industry Mall (Online ordering system)

https://mall.industry.siemens.com/mall/en/en/Catalog/product?mlfb=3RT2047-1AB00-1AA0

Cax online generator

http://support.automation.siemens.com/WW/CAXorder/default.aspx?lang=en&mlfb=3RT2047-1AB00-1AA0

Service&Support (Manuals, Certificates, Characteristics, FAQs,...)

https://support.industry.siemens.com/cs/ww/en/ps/3RT2047-1AB00-1AA0

Image database (product images, 2D dimension drawings, 3D models, device circuit diagrams, EPLAN macros, ...)

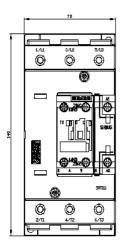
http://www.automation.siemens.com/bilddb/cax_de.aspx?mlfb=3RT2047-1AB00-1AA0&lang=en

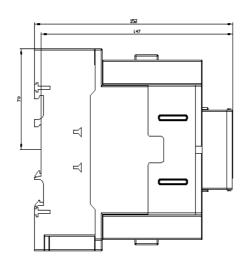
Characteristic: Tripping characteristics, I2t, Let-through current


https://support.industry.siemens.com/cs/ww/en/ps/3RT2047-1AB00-1AA0/char

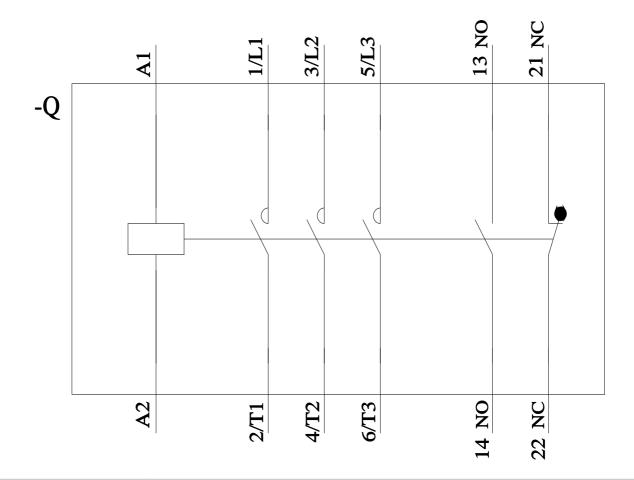
Further characteristics (e.g. electrical endurance, switching frequency)

http://www.automation.siemens.com/bilddb/index.aspx?view=Search&mlfb=3RT2047-1AB00-1AA0&objecttype=14&gridview=view1









last modified: